TECHNICAL MANUAL

ORGANIZATIONAL MAINTENANCE REPAIR

PARTS AND SPECIAL TOOLS LIST

FOR

MAST AB-621/G

(NSN 5985-00-782-5278)

HEADQUARTERS, DEPARTMENT OF THE ARMY 20 SEPTEMBER 1983

No. 11-5895-334-20P

ORGANIZATIONAL MAINTENANCE REPAIR PARTS

AND SPECIAL TOOLS LIST

FOR

MAST AB-621/G (NSN 5985-00-782-5278)

Current as of 18 May 1983

REPORTING ERRORS AND RECOMMENDING IMPROVEMENTS You can help improve this manual. If you find any mistakes or if you know of a way to improve the procedures, please let us know. Mail your letter, DA Form 2028 (Recommended Changes to Publications and Blank Forms), or DA Form 2023-2 located in back of this manual direct to: Commander, US Army c ommunications-Electronics Command and Fort Monmouth, ATTN: DR-SEL-ME-MP, For Monmouth, NJ 07703.

In either case, a reply will be furnished direct to you.

Table of Contents

		P a g e	Figure
SECTION	I. Introduction	1	
	II. Repair Parts List		
GROUP	00 Mast AB-621/G		1
	Mast AB-621/G, Carrier	7	2
SECTION	III. Special Tools List (Not applicable)		
	IV. National Stock Number and Part Number Index	8	

Illus

^{*}This manual supersedes TM 11-5985-334-20P, 5 May 1977.

SECTION I

INTRODUCTION

1. Scope

This manual lists spares and repair parts; special tools; special test, measurement, and diagnostic equipment (TMDE), and other special support equipment required for performance of organizational maintenance of the AB-621/G. It authorizes the requisitioning and issue of spares and repair parts as indicated by the source and maintenance codes.

2. General

This Repair Parts and Special Tools List is divided into the following sections:

a Section II. Repair Parts List. A list of spares and repair parts authorized for use in the performance of maintenance. The list also includes parts which must be removed for replacement of the authorized parts. Parts lists are composed of functional groups in numeric sequence, with the parts in each group listed in figure and item number sequence.

b. Section III. Special Tools List. Not applicable.

c. Section IV. National Stock Number and Part Number Index. A list, in National item identification number (NIIN) sequence, of all National stock numbers (NSN) appearing in the listings, followed by a list, in alphameric sequence, of all part numbers appearing in the listings. National stock numbers and part numbers are cross-referenced to each illustration figure and item number appearance.

3. Explanation of Columns

a. Illustration. This column is divided as follows:

(1) *Figure number.* Indicates the figure number of the illustration on which the item is shown.

(2) *Item number*. The number used to identify item called out in the illustration.

b. Source, Maintenance, and Recoverability (SMR) codes.

(1) Source code. Source codes indicate the manner of acquiring support items for maintenance, repair, or overhaul of end items. Source codes are entered in the first and second positions of the Uniform SMR Code format as follows:

code Definition

- PA Item procured and stocked for anticipated or known usage.
- XB Item is not procured or stocked. If not available through salvage, requisition.

NOTE

Cannibalization or salvage maybe used as a source of supply for any items source coded above except those coded XA and aircraft support items as restricted by AR 750-1.

(2) Maintenance code. Maintenance codes are assigned to indicate the levels of maintenance authorized to USE and REPAIR support items. The maintenance codes are entered in the third and fourth positions of the Uniform SMR Code format as follows:

(a) The maintenance code entered in the third position will indicate the lowest maintenance level authorized to remove, replace, and use the support item. The maintenance code entered in the third position will indicate one of the following levels of maintenance:

Application/Explanation

0 - Support item is removed, replaced, used at the organizational level.

(b) The maintenance code entered in the fourth position indicates whether the item is to be repaired and identifies the lowest maintenance level with the capability to perform complete repair (i.e., all authorized maintenance functions). This position will contain one of the following maintenance codes: Code Application/Explanation

F - The lowest maintenance level capable of complete repair of the support item is the direct support level.

Z - Nonreparable. No repair is authorized.

(3) *Recoverability code.* Recoverability codes are assigned to support items to indicate the disposition action on unserviceable items. The recoverability code is entered in the fifth position of the Uniform SMR Code format as follows:

Recoverability codes

Code

Z - Nonreparable item. When unserviceable, condemn and dispose at the level indicated in position 3.

Definition

- F Reparable item. When uneconomically reparable, condemn and dispose at the direct support level.
 - c. National Stock Number. Indicates the National

Stock number assigned to the item and will be used for requisitioning purposes.

d. Federal Supply Code for Manufacturer (FSCM). The FSCM is a 5-digit numeric code listed in SB 708-41/42 which is used to identify the manufacturer, distributor, or Government agency, etc.

e. Part Number. Indicates the primary number used by the manufacturer (individual, company, firm, corporation, or Government activity), which controls the design and characteristics of the item by means of its engineering drawings, specifications, standards, and inspection requirements to identify an item or range of items.

NOTE

When a stock numbered item is requisitioned, the repair part received may have a different. part number than the part being replaced.

f. Description. Indicates the Federal item name and, if required, a minimum description to identify the item.

g. Unit of Measure (U/M). Indicates the standard of the basic quantity of the listed item as used in performing the actual maintenance function. This measure is expressed by a two-character alphabetical abbreviation (e.g., ea, in, pr, etc). When the unit of measure differs from the unit of issue, the lowest unit of issue that will satisfy the required units of measure will be requisitioned.

h. Quantity Incorporated in Unit. Indicates the quantity of the item used in the breakout shown on the illustration figure, which is prepared for a functional group, subfunctional group, or an assembly.

4. Special Information

a. The following publication pertains to the AB-621/G and its components:

TM 11-5985-334-l4, Mast AB-621/G

b. The illustrations in this manual are identical to those published in TM 11-5985-334-30P. Only those parts assigned the third position SMR maintenance code "C" or "O" are listed in the tabular listing;

therefore, there may be a break in the item number sequence. Only illustrations containing organizational authorized item appear in this manual.

c. National stock numbers (NSN 's) that are missing from P source coded items have been applied for and will be added to this TM by future change/ revision when they are entered in the Army Master Data File (AMDF). Until the NSN'S are established and published, submit exception requisitions to Commander, US Army Communications-Electronics Command and Fort Monmouth, ATTN: DR-SEL-MM, Fort Monmouth, New Jersey 07703 for the part required to support your equipment.

5. How to Locate Repair Parts

a. When National stock number or part number is unknown.

(1) *First.* Using the table of contents, determine the functional group within which the item belongs. This is necessary since illustrations are prepared for functional groups and listings are divided into the same groups.

(2) *Second.* Find the illustration covering the functional group to which the item belongs.

(3) *Third.* Identify the item on the illustration and note the illustration figure and item number of the item.

(4) *Fourth.* Using the Repair Parts Listing, find the figure and item number noted on the illustration.

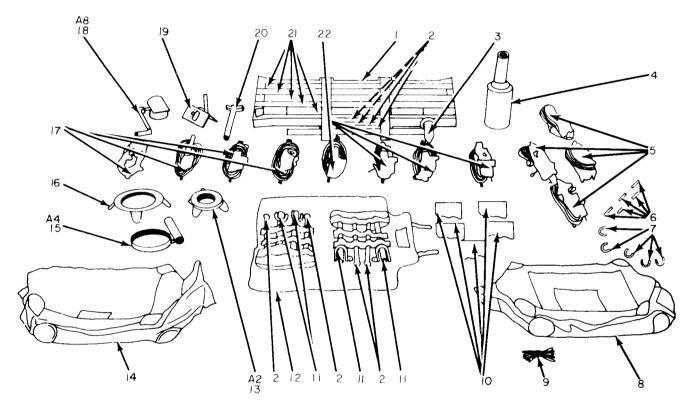
b. When National stock number or part number is known.

(1) *First.* Using the Index of National Stock Numbers and Part Numbers, find the pertinent National stock number or part number. This index is in NIIN sequence followed by a list of part numbers in alphameric sequence, cross-referenced to the illustration figure number and item number.

(2) *Second.* After finding the figure and item number, locate the figure and item number in the repair parts list.

6. Abbreviations

Not applicable.



EL2IP001

Figure 1. Mast AB-621/G.

SECTION (1) ILLUSTR (A) FIG NO		(2) SMR CODE	(3) NATIONAL STOCK NUMBER	TM11-5 (4) FSCM	985-334-20P (5) PART NUMBER	(6) DESCRIPTION	USABLE ON CODE	(7) U/M	(8) QTY INC IN UNIT
						GROUP 00 MAST AB-621/G			
1	1	PAOZZ	5820-00-395-8807	80063	SC-D-66302	CARRYING CASE, GUY S		EA	1
1	2	XBOZZ	4030-00-187-5261	80058	GP-2	STAKE, GUY		EA	8
1	3	PAOZZ	5120-00-224-4105	81349	GGG-H-86	HAMMER , HAND		EA	1
1	4	PAOZZ	5985-00-237-0728	80063	SM-D-561874	SLEEVE, ANTENNA SUPP		EA	1
1	5	PAOZZ	5975-00-405-4507	80063	SM-D-561885	GUY		EA	4
1	6	PAOZZ	5306-00-405-4588	80063	SC-B-99880	BOLT, EYE		EA	5
1	7	PAOZZ	4030-00-159-7127	80063	SC-C-99881	SHACKLE		EA	5
1	8	PAOZZ	5985-00-233-9248	80063	SM-C-561895-1	BAG, SIGNAL EQUIPMENT		EA	1
1	9	PAOZZ	5985-00-233-9252	80063	SM-B-561884	HALYARD, ANTENNA		EA	1
1	10	PAOZZ	4030-00-189-6156	80063	SM-C-561898	GUY ATTACHMENT		EA	5
1	11	PAOZZ	4030-00-291-9354	80063	GP-112/G	STAKE, GUY		EA	4
1	12	PAOZZ	4030-00-189-6237	80063	SM-D-561896	CASE, STAKE, GUY		EA	1
1	13	PAOZZ	4030-00-189-6154	80063	SM-D-561869	GUY RING ASSEMBLY, U		EA	1
1	14	PAOZZ	8105-00-497-9628	80058	BG-102	GUY, BAG		EA	1
1	15	PAOZZ	5985-00-233-9249	80063	SM-C-561864	PEEP SIGHT ASSEMBLY		EA	1
1	16	PAOZZ	4030-00-189-6155	80063	SM-D-561868	GUY RING ASSEMBLY, M		EA	1
1	17	PAOZZ	5975-00-405-4505	80063	SM-D-561889	GUY		EA	4
1	18	PAOFF	5985-01-133-3584	80063	SM-D-561878	WINCH ASSEMBLY		EA	1
1	19	PAOFF	5985-01-124-8751	80063	SM-C-561860	LEVEL MAST ASSEMBLY		EA	1
1	20	PAOZZ	5120-00-169-2664	80063	SM-D-561899	WRENCH, SPANNER		EA	1
1	21	PAOZZ	4030-00-298-1382	80058	GP-113/G	STAKE , GUY		EA	5
1	22	PAOZZ	5975-00-405-4506	80063	SM-D-561887	GUY		EA	4

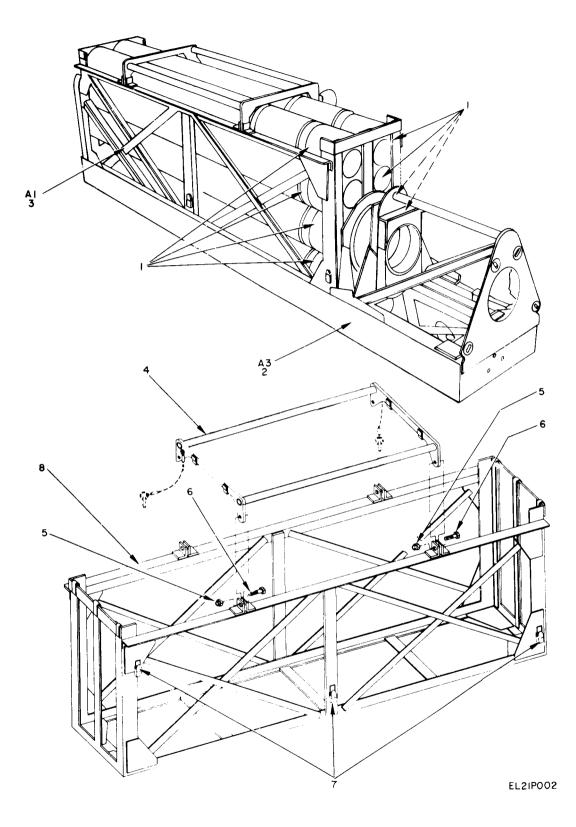
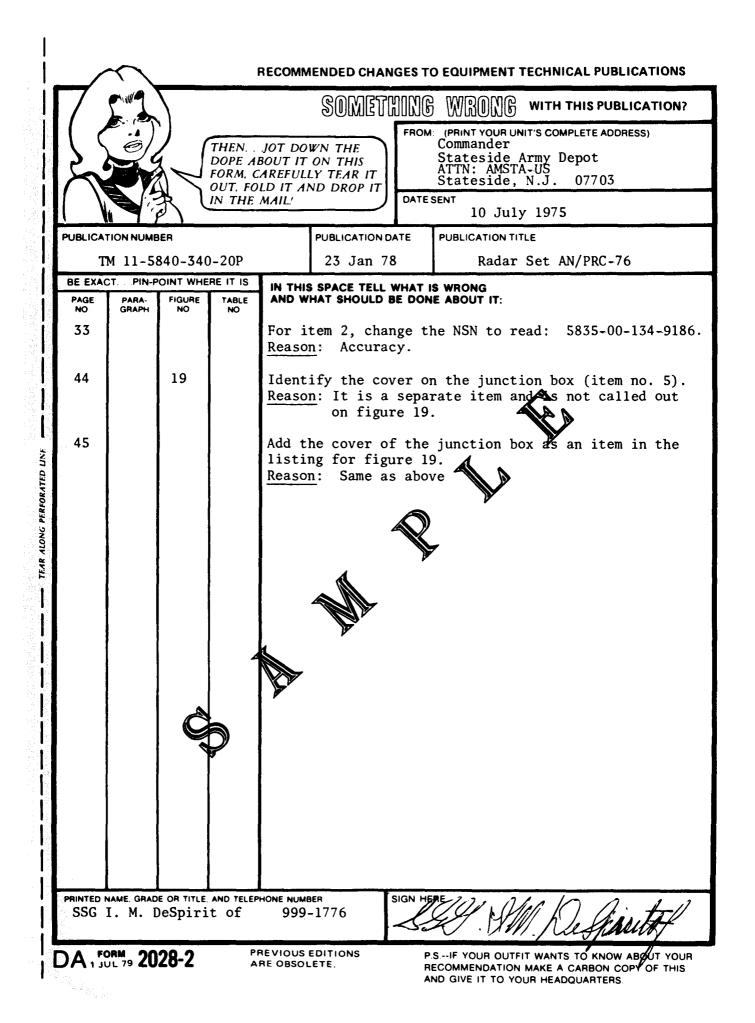
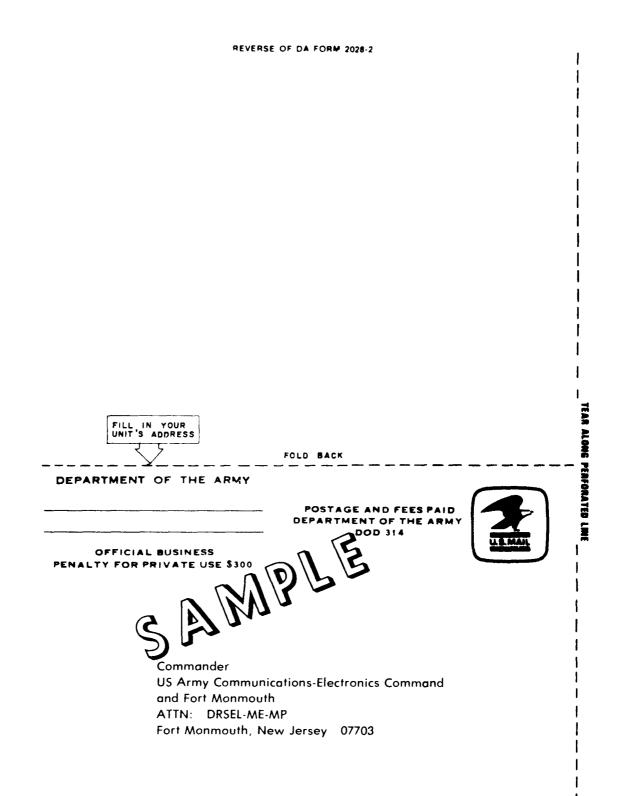


Figure 2. Mast AB-621/G, Carrier.

SECTION (1) ILLUSTR (A) FIG NO		(2) SMR CODE	(3) NATIONAL STOCK NUMBER	TM11-5 (4) FSCM	985-334-20P (5) PART NUMBER	(6) DESCRIPTION	USABLE ON CODE	(7) U/M	(8) QTY INC IN UNIT
2	1	PAOZZ	5985-00-242-4286	80063	SM-D-561875	MAST SECTION		EA	8
2	2	PAOFF	5985-00-233-9247	80063	SM-D-561801	LAUNCHER ASSEMBLY		EA	1
2	3	PAOFF	5985-00-244-1693	80063	SM-D-561881	CASE, MAST		EA	1


STOCK NUMBER	FIGURE NO.	ITEM NO.	FSCM	PART NUMBER	FIGURE NO.	ITEM NO.
4030-00-159-7127	1	7	80058	BG-102	1	14
5120-00-169-2664	1	20	81349	GGG-H-86	1	3
4030-00-187-5261	1	2	80063	GP-112/G	1	11
4030-00-189-6154	1	13	80058	GP-113/G	1	21
4030-00-189-6155	1	16	80058	GP-2	1	2
4030-00-189-6156	1	10	80063	SC-B-99880	1	б
4030-00-189-6237	1	12	80063	SC-C-99881	1	7
5120-00-224-4105	1	3	80063	SC-D-66302	1	1
5985-00-233-9247	2	2	80063	SM-B-561884	1	9
5985-00-233-9248	1	8	80063	SM-C-561860	1	19
5985-00-233-9249	1	15	80063	SC-C-561864	1	15
5985-00-233-9252	1	9	80063	SM-C-561895-1	1	8
5985-00-237-0728	1	4	80063	SM-C-561898	1	10
5985-00-242-4286	2	1	80063	SM-D-561801	2	2
5985-00-244-1693	2	3	80063	SM-D-561868	1	16
4030-00-291-9354	1	11	80063	SM-D-561869	1	13
4030-00-298-1382	1	21	80063	SM-D-561874	1	4
5820-00-395-8807	1	1	80063	SM-D-561875	2	1
5975-00-405-4505	1	17	80063	SM-D-561878	1	18
5975-00-405-4506	1	22	80063	SM-D-561881	2	3
5975-00-405-4507	1	5	80063	SM-D-561885	1	5
5306-00-405-4588	1	6	80063	SM-D-561887	1	22
8105-00-497-9628	1	14	80063	SM-D-561889	1	17
5985-01-124-8751	1	19	80063	SM-D-561896	1	12
5985-01-133-3584	1	18	80063	SM-D-561899	1	20





7	2.11			Someth	IING	WRONG WITH THIS PUBLICATION
			DOPE A	JOT DOWN THE BOUT IT ON THIS CAREFULLY TEAR	_	: (PRINT YOUR UNIT'S COMPLETE ADDRESS
$\left(\right)$, FOLD IT AND	DA TE	SENT
PUBLICA		BER	`	PUBLICATION D	ATE	PUBLICATION TITLE
TM 1	1-5985	-334-20	OP	20 Sept.	1983	Mast AB-621/G
BE EXA PAGE	CT PIN-F		RE IT IS	IN THIS SPACE TELL WHA		
NO.	GRAPH	NO.	NO.			
			ĺ			
		1				
PRINTED	IAME GRADE C	OR TITLE AND	TELEPHONE N	UMBER	SIGN H	ERE
				1		

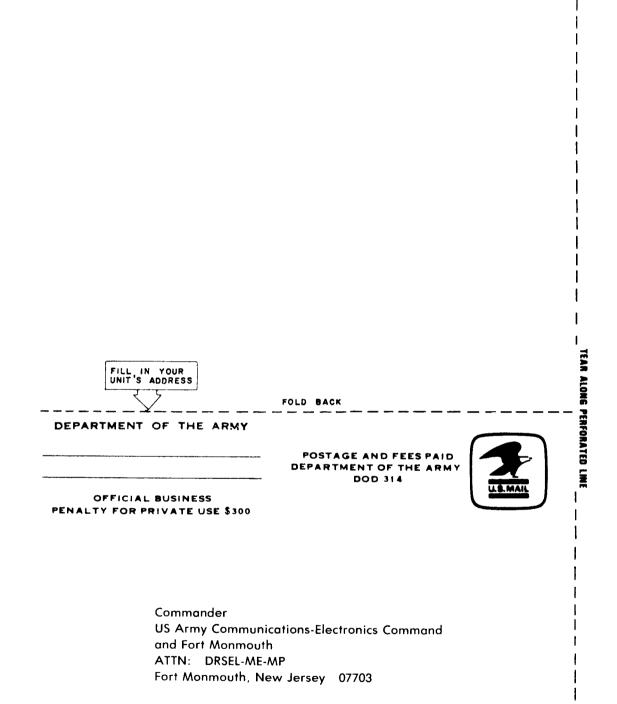




US Army Communications-Electronics Command and Fort Monmouth ATTN: DRSEL-ME-MP Fort Monmouth, New Jersey 07703

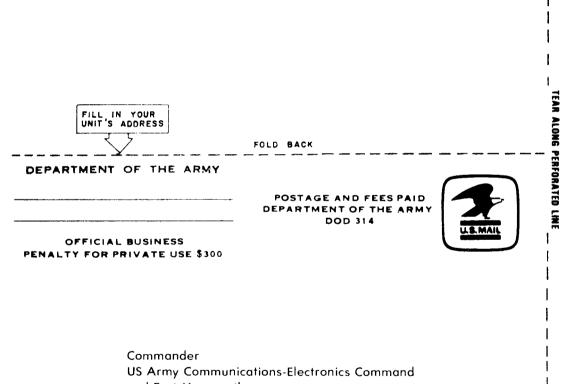
7	r."1				SOMETR	IING	WRONG WITH THIS PUBLICATION?
$\left(\right)$)			OWN THE	(1997) (1997) (1997) (1997) (1997)	: (PRINT YOUR UNIT'S COMPLETE ADDRESS
2	Ű		DOPE A	BOUT I	T ON THIS		
	Y				ULLY TEAR		
					E MAIL.	DATE	SENT
PUBLICA		BER			PUBLICATION D	ATE	PUBLICATION TITLE
TM	11-5985	5-334-2	0P		20 Sept. 1	.983	Mast AB-621/G
BE EXA	CT PIN-F		RE IT IS		SPACE TELL WH		
NO.	GRAPH	FIGURE NO.	NO.	AND W	HAT SHOULD BE	JONE /	
				!			
				1			
	AME GRADE C	R TITLE AND	TELEPHONE N	LUMBER	Ī	SIGN H	ERE





/					SOMET	ING	WRONG WITH THIS PUBLICATION			
$\langle \langle \rangle$	••)	THEN	JOT D	OWN THE	FRON	A: (PRINT YOUR UNIT'S COMPLETE ADDRESS			
5		1	DOPE A	BOUT	T ON THIS					
		L K	ΙΤ ΟυΊ	r, Foli	ULLY TEAR D IT AND					
		うし	DROP I	T IN TH	<u>E MAIL.</u>	DATE	SENT			
PUBLICA		BER			PUBLICATION D	PUBLICATION TITLE				
	1-5985	-334-20	DP		20 Sept. 1983 Mast AB-621/G					
BE EXA	CT PIN-F	POINT WHI	TABLE		SPACE TELL WH					
NO,	GRAPH	NO.	NO.	ANDW	HAT SHOULD BE	DONE A				
· '		1	ľ							
in a										
<i>1</i>										
				1						
1										
-	:									
14 14 14										
114 - 11 - 1										
PRINTED NA	ME GRADE OI	R TITLE AND T	ELEPHONE NU	IMBER		SIGN HE	RE			





Commander US Army Communications-Electronics Command and Fort Monmouth ATTN: DRSEL-ME-MP Fort Monmouth, New Jersey 07703 By Order OF the Secretary of the Army:

JOHN A. WICKHAM JR. General, United States Army Chief of Staff

Official:

ROBERT M. JOYCE Major General, United States Army The Adjutant General

DISTRIBUTION:

To be distrib Maintenance require

organizational

[NG OFFICE: 1983 - 605-040/333

PIN # 017889-000

This fine document...

Was brought to you by me:



Liberated Manuals -- free army and government manuals

Why do I do it? I am tired of sleazy CD-ROM sellers, who take publicly available information, slap "watermarks" and other junk on it, and sell it. Those masters of search engine manipulation make sure that their sites that sell free information, come up first in search engines. They did not create it... They did not even scan it... Why should they get your money? Why are not letting you give those free manuals to your friends?

I am setting this document FREE. This document was made by the US Government and is NOT protected by Copyright. Feel free to share, republish, sell and so on.

I am not asking you for donations, fees or handouts. If you can, please provide a link to liberatedmanuals.com, so that free manuals come up first in search engines:

<A HREF=<u>http://www.liberatedmanuals.com/</u>>Free Military and Government Manuals

Sincerely
Igor Chudov
<u>http://igor.chudov.com/</u>
Chicago Machinery Movers