#### **TECHNICAL MANUAL**

# ORGANIZATIONAL AND DIRECT SUPPORT MAINTENANCE REPAIR PARTS AND SPECIAL TOOLS LISTS FOR

CONTROL INDICATOR C-8157/ARC
(NSN 5821-00-926-7230)
AND
MOUNTING MT-3802/ARC
(NSN 5810-00-937-1036)

HEADQUARTERS, DEPARTMENT OF THE ARMY

**AUGUST 1977** 

TECHNICAL MANUAL No. 11-5895-555-23P

HEADQUARTERS
DEPARTMENT OF THE ARMY
WASHINGTON, DC, 19 August 1977

# ORGANIZATIONAL AND DIRECT SUPPORT MAINTENANCE REPAIR PARTS AND SPECIAL TOOLS LISTS FOR CONTROL INDICATOR C-8157/ARC (NSN 5821-00-926-7230) AND MOUNTING MT-3802/ARC (NSN 5810-00-937-1036)

Current as of 16 May 1977

#### REPORTING OF ERRORS

You can improve this manual by recommending improvements using DA Form 2028-2 (Test) located in the back of the manual. Simply tear out the self-addressed form, fill it out as shown on the sample, fold it where shown, and drop it in the mail.

If there are no blank DA Form 2028-2 (Test)in the back of your manual, use the standard DA Form 2028 (Recommended Changes to Publications and Blank Forms) and forward to the Commander, ATTN: DRSEL-MA-Q, Fort Monmouth, NJ 07703.

In either case a reply will be furnished direct to you.

#### **Table of Contents**

			Illus Figure
	Pa	age	Figure
SECTION I.	Introduction	1	
II.	Repair parts list	5	
Group 00	Control Indicator C-8157/ARC	5	1
00	Mounting MT-3802/ARC	9	2
SECTION III.	Special tools list (Not applicable)		
IV.	National stock number and part number index	10	

i

<sup>\*</sup>This manual supersedes TM 11-5895-555-25P, 29 August 1969.

# SECTION I

#### 1. Scope

This manual lists spares and repair parts; special tools; special test, measurement, and diagnostic equipment (TMDE), and other special support equipment required for performance of organizational and direct support maintenance of the C-8157/ARC and MT-3802/ARC. It authorizes the requisitioning and issue of spares and repair parts as indicated by the source and maintenance codes.

#### 2. General

This Repair Parts and Special Tools Lists is divided into the following sections:

- a. Section II. Repair Parts List. A list of spares and repair parts authorized for use in the performance of maintenance. The list also includes parts which must be removed for replacement of the authorized parts. Parts lists are composed of functional groups in numeric sequence, with the parts in each group listed in figure and item number sequence.
  - b. Section III. Special Tools List. Not applicable.
- c. Section IV. National Stock Number and Part Number Index. A list, in National item identification number (NIIN) sequence, of all National stock numbers (NSN) appearing in the listings, followed by a list, in alphameric sequence, of all part numbers appearing in the listings. National stock numbers and part numbers are cross-referenced to each illustration figure and item number appearance.

#### 3. Explanation of Columns

- a. Illustration. This column is divided as follows:
- (1) *Figure number.* Indicates the figure number of the illustration on which the item is shown.
- (2) *Item number.* The number used to identify item called out in the illustration.
- b. Source, Maintenance, and Recoverability (SMR) Codes.
- (1) Source code. Source codes indicate the manner of acquiring support items for maintenance, repair, or overhaul of end items. Source codes are entered in the first and second positions of the Uniform SMR Code format as follows:

Code Definition

- PA Item procured and stocked for anticipated or known usage.
- XD— A support item that is not stocked. When required, item will be procured through normal supply channels.

#### NOTE

Cannibalization or salvage may be used as a source of supply for any items source coded above except those coded XA and aircraft support items as restricted by AR 700-42.

- (2) Maintenance code. Maintenance codes are assigned to indicate the levels of maintenance authorized to USE and REPAIR support items. The maintenance codes are entered in the third and fourth positions of the Uniform SMR Code format as follows:
- (a) The maintenance code entered in the third position will indicate the lowest maintenance level authorized to remove, replace, and use the support item. The maintenance code entered in the third position will indicate one of the following levels of maintenance:

Code Application/Explanation

- O Support item is removed, replaced, used at the organizational level.
- F Support item is removed, replaced, used at the direct support level.
- (b) The maintenance code entered in the fourth position indicates whether the item is to be repaired and identifies the lowest maintenance level with the capability to perform complete repair (i.e., all authorized maintenance functions). This position will contain one of the following maintenance codes:

Code Application/Explanation

- F The lowest maintenance level capable of complete repair of the support item is the direct support level.
- Z Nonreparable. No repair is authorized.
- (3) Recoverability code. Recoverability codes are assigned to support items to indicate the disposition action on unserviceable items. The recoverability code is entered in the fifth position of the Uniform SMR Code format as follows:

Recoverability

codes Definition

- Z Nonreparable item. When unserviceable, condemn and dispose at the level indicated in position 3.
- F Reparable item. When uneconomically reparable, condemn and dispose at the direct support level.
- c. National Stock Number. Indicates the National stock number assigned to the item and will be used for requisitioning purposes.
- d. Part Number. Indicates the primary number used by the manufacturer (individual, company,

#### TM 11-5895-555-23P

firm, corporation, or Government activity), which controls the design and characteristics of the item by means of its engineering drawings, specifications, standards, and inspection requirements to identify an item or range of items.

#### NOTE

When a stock numbered item is requisitioned, the repair part received may have a different part number than the part being replaced.

- e. Federal Supply Code for Manufacturer (FSCM). The FSCM is a 5-digit numeric code listed in SB 708-42 which is used to identify the manufacturer, distributor, or Government agency, etc.
- f. Description. Indicates the Federal item name and, if required, a minimum description to identify the item.
- g. Unit of Measure (U/M). Indicates the standard of the basic quantity of the listed item as used in performing the actual maintenance function. This measure is expressed by a two-character alphabetical abbreviation (e.g., ea, in, pr, etc). When the unit of measure differs from the unit of issue, the lowest unit of issue that will satisfy the required units of measure will be requisitioned.
- h. Quantity Incorporated in Unit. Indicates the quantity of the item used in the breakout shown on the illustration figure, which is prepared for a functional group, subfunctional group, or an assembly.

#### 4. Special Information

The following publication pertains to the MT-3802/ARC and C-8157/ARC and its components:

TM 11-5895-555-24, Control Indicator C-8157/ARC and Mounting MT-3802/ARC

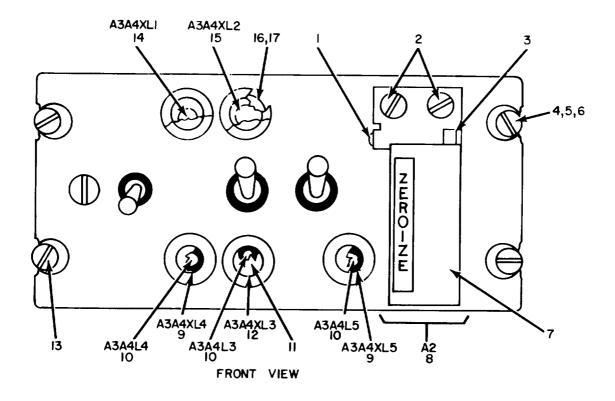
#### 5. How to Locate Repair Parts

- a. When National stock number or part number is unknown.
- (1) First. Using the table of contents, determine the functional group within which the item belongs. This is necessary since illustrations are prepared for functional groups and listings are divided into the same groups.
- (2) *Second.* Find the illustration covering the functional group to which the item belongs.
- (3) *Third.* Identify the item on the illustration and note the illustration figure and item number of the item.
- (4) *Fourth.* Using the Repair Parts Listing, find the figure and item number noted on the illustration.
- b. When National stock number or part number is known.
- (1) First. Using the Index of National Stock Numbers and Parts Numbers, find the pertinent National stock number or part number. This index is in NIIN sequence followed by a list of part numbers in alphameric sequence, cross-referenced to the illustration figure number and item number.
- (2) *Second.* After finding the figure and item number, locate the figure and item number in the repair parts list.

#### 6. Abbreviations

Not applicable.

(Next printed page is 4.)



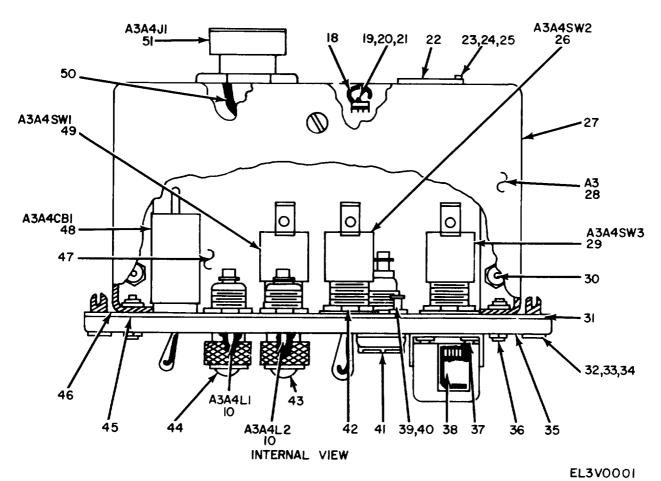


Figure 1. Control Indicator C-8157/ARC.

SECTION II TM11-5895-555-23P

	8	ECTION II				TM11-5895-555-23	<u> </u>	(4)
ILLUSTR	) Ation	(2)	(3)	(4)	(5)	(6) DESCRIPTION	(7)	(8) OTV
AB. NO.	( <del>D</del> ) NO.	SMP	NATIONAL STOCK NUMBER	PART NUMBER	FSCM	DECOMPTION		OTY INC IN UNIT
NU.	NO.	CODE	NUMBER	NOWBER	FOCIVI	USABLE ON CODE	U/M	UÑIT
						GROUP 00 CONTROL INDICATOR C-8157/ARC		
1	1	XDFZZ		SMB535624	21246	RIVET,TUBULAR	EA	1
1	2	PAFZZ	5305-00-889-3000	MS35206-230	96906	SCREW,MACHINE	EA	2
1	3	XDFZZ		SMB535622	21246	BRACKET, MOUNTING	EA	1
1	4	XDFZZ		SMB535638	80063	GROMMET,TURNLOCK	EA	4
1	5	XDFZZ		SMB535637	80063	STUD,TURNLOCK	EA	4
1	6	PAFZZ	5325-00-171-4680	53-175	72794	LOCKSPRING	EA	4
1	7	XDFZZ		SMC535621	21246	COVER,SWITCH	EA	1
1	8	PAFZZ	5930-00-134-5280	SMC535620	80063	GUARD,SWITCH	EA	1
1	9	XDOZZ		MS250104-11A	96906	INDICATOR LIGHT	EA	2
1	10	PAOZ	6240-00-155-7836	MS25237-327	96906	LAMP,INCANDESCENT	EA	5
1	11	PAOZZ	6210-00-145-1164	11-0113-200	72619	LENS,INDICATOR,GREEN LIGHT	EA	1
1	12	XDOZZ		SMB535642-2	80063	INDICATOR LIGHT,GRN	EA	1
1	13	PAFZZ	5325-00-351-4597	PFSC3-1-2-38A	72794	FASTENER, TURNLOCK	EA	8
1	14	PAOZZ	6210-00-819-8660	11-3730-0112-201	72619	INDICATOR LIGHT,AMB	EA	1
1	15	PAOZZ	6210-00-635-3776	11-3730-0113-201	21246	INDICATOR LIGHT,RED	EA	1
1	16	PAOZZ	5310-00-616-2973	MS25002-21	96906	NUT,PLAIN,HEXAGON	EA	1
1	17	PAOZZ	5310-00-543-4652	MS35333-69	96906	WASHER,LOCK	EA	1
1	18	PAOZZ	5340-00-834-8789	MS25281F5	96906	CLAMP,LOOP	EA	1
1	19	PAOZZ	5310-00-045-4007	MS35338-41	96906	WASHER,SPLIT	EA	1
1	20	PAOZZ	5310-00-934-9747	MS35649-262	96906	NUT,PLAIN,HEXAGON	EA	1
1	21	PAOZZ	5305-00-059-4553	MS35190-238	96906	SCREW,MACHINE	EA	1
1	22	XDFZZ		SMC535627	80063	PLATE, IDENTIFICATION	EA	1
1	23	PAFZZ	5305-00-988-1167	MS35206-204	96906	SCREW,MACHINE	EA	4
1	24	PAFZZ	5310-00-543-5060	MS35338-39	96906	WASHER, SPLIT	EA	4
1	25	PAFZZ	5310-00-934-9738	MS35649-222	96906	NUT,PLAIN,HEXAGON	EA	4
1	26	PAFZZ	5930-00-655-1514	MS35058-22	96906	SWITCH,TOGGLE	EA	1
1	27	XDFFF		SMC535632	80063	COVER,ASSEMBLY	EA	1
1	28	XDOFF		SMC535616	80063	CONTROL ASSEMBLY	EA	1
1	29	PAFZZ	5930-00-655-1522	MS35058-30	96906	SWITCH,TOGGLE	EA	1
1	30	PAOZZ	5305-00-995-6653	MS35190-222	96906	SCREW,MACHINE	EA	4
1	31	XDOFF		SMC535631	80063	PANEL ASSEMBLY	EA	1
1	32	XDFZZ		SMB535644	80063	CUP,FASTENER	EA	8
1	33	XDFZZ		SMB535643	80063	SPRING,FASTENER	EA	8
1	34	XDFZZ		SMB535640	80063	STUD,FASTENER	EA	8
1	35	PAFZZ	5821-00-435-4735	SMC535615	80063	PANEL,IND LT XMTG	EA	1
1	36	PAFZZ	5305-00-889-3001	MS35206-231	96906	SCREW,MACHINE	EA	2
1	37	XDFZZ		79NC1-40	72962	NUT,PLAIN,CLINCH	EA	2
1	38	XDFZZ		SMB535623	21246	SPRING,SPL TORSION	EA	1
1	39	PAFZZ	5940-00-082-4890	3610-2	05791	TERMINAL,STUD	EA	2
1	40	XDFZZ		SMB535633	80063	NUT,PLAIN,CLINCH	EA	2
1	41	PAOZZ	6210-00-548-0125	MS25010-11A	96906	LENS,INDICATOR LT	EA	1
						5		
			-		<u> </u>	<u> </u>		L

SECTION II, TM11-5895-555-23P

	SECTION		4.0	· · · · · · ·	TM11-5895-555-23P		
ILLUSTRATIO	ION (2)	(3)	(4)	(5)	(6)	(7)	(8)
FIG. (I	b) SMR CODE	NATIONAL STOCK NUMBER	PART NUMBER	FSCM	DESCRIPTION USABLE ON CODE	U/M	OTY INC UNIT
1 4 1 4 1 4 1 4 1 4 1 4 1 4	42 XDFZZ 43 PAOZZ 44 PAOZZ 45 PAOHH 46 XDFZZ 47 XDFZZ 48 PAFZZ 50 PAOHH 51 PAFZZ	6210-00-754-5547 6210-00-145-1156 5821-00-435-4734 5925-00-111-1731 5930-00-655-1582 5995-00-453-9434 5935-00-813-4721	SMB535635 11-0111-200 11-0112-200 SMC535630 SMC535626 SMB535641 MS35059-23 SMC535628 MS3114E12-10P	80063 72619 72619 80063 80063 80063 96906 80063 96906	NUTPLANCLINCH LENS,INDICATOR,AMBER LIGHT LENS,INDICATOR,RED LIGHT PANEL ASSEMBLY COICR,CONTROL COVER ASSEMBLY CIRCUIT BREAKER SNITCHTOGGLE WIRING HARNESS ASSY CONNECTOR,ROPT,ELEC	EA A A A A A A A A A A A A A A A A A A	4 1 1 1 1 1 1 1 1 1 1 1 1 1 1 1 1 1 1 1

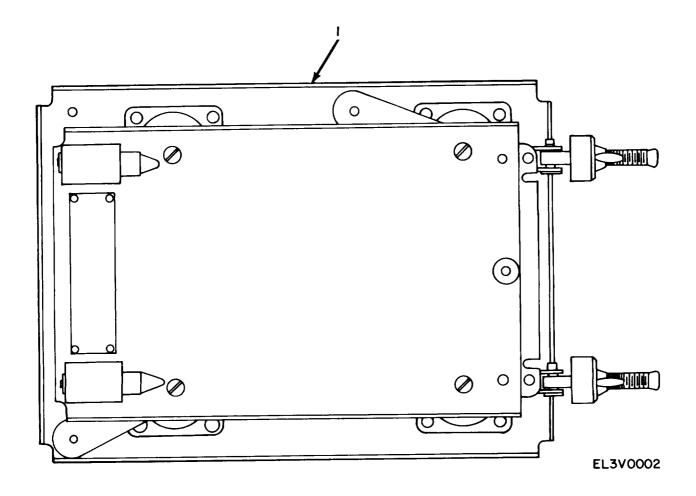


Figure 2. Mounting MT-3802/ARC.

SECTION II TM11-5895-555-23P

		ECTION I		TM11-5895-555-23P	195-555-23P			
ILLUSTR	ATION	(2)	(3)	(4)	(5)	(6)	(7)	(8)
(a) FIG NO.	(b) ITEM NO.	SMR CODE	NATIONAL STOCK NUMBER	PART NUMBER	50011	DESCRIPTION		OTY INC UNIT
NO.	NO.	CODE	NUMBER	NUMBER	FSCM		U/M	UNIT
	,					GROUP 00 MOUNTING MT-3802/ARC		
2	1	PAOZZ	5810-00-937-1036	MT-3802/ARC	80058	MOUNTING	EA	1
						9		

SECTION IV	NOTE: LATEST 1	NATIONAL <sup>1</sup>	NATIONAL STOC STOCK NUMBE	KNUMBER AND PART NUMBER INDEX RAND PART NUMBER ASSIGNMENTS ARE INCLUDED A	T END OF IN	NDEX TM11-	-5895-555-23P
STOCK NUMBER	FIG.	JRE 0.	ITEM NO.	STOCK NUMBER	FIG	SURE NO.	ITEM NO.
5310-00-045-4007 5305-00-059-4553 5925-00-111-1731 5930-00-134-5280 6210-00-145-1156 6240-00-145-1164 6240-00-155-7836 5325-00-351-4597 5821-00-435-4734 5821-00-435-4735 5995-00-453-9434 5310-00-543-5060		1 1 1 1 1 1 1 1 1 1 1 1 1 1 1 1 1 1 1 1	19 21 48 <b>8</b> 44 11 10 13 45 35 50 24	6210-00-548-0125 5930-00-655-1514 5930-00-655-1522 5930-00-655-1582 6210-00-754-5547 5935-00-813-4721 5340-00-834-8789 5305-00-889-3000 5305-00-889-3001 5310-00-934-9738 5310-00-934-9747 5305-00-988-1167 5305-00-995-6653			41 26 29 49 43 51 18 36 25 20 23 30
PART NUMBER	FSCM	FIG. NO.	ITEM NO.	PART NUMBER	FSCM	FIG. NO.	ITEM NO.
MS25010-11A MS250104-11A	96906 96906	1	41 9	SMB535637 SMB535638	80063 80063	1	5 4
MS25237-327 MS25281F5 MS3114E12-10P	96906 96906 96906 96906	1	10 18	SMB535640 SMB535641	80063 80063	1	3 <sup>4</sup> 48
MS35058-22 MS35058-30 MS35059-23 MS35190-222 MS35190-238 MS35206-204 MS35206-230	96906 96906 96906		18 51 26 29 49 30 21 23	SMB535642-2	80063	1	12
M\$35059-23 M\$35190-222 M\$35190-238	96906 96906 96906 96906		49 30 21	SMB535643 SMB535644 SMC535615	80063 80063 80063		33 32 35 2
MS35206-204 MS35206-230 MS35206-231	96906 96906 96906		23 2 36	SMC535616 SMC535619 SMC535620	80063 80063 80063	}	46 8
MS35338-39 MS35338-41	96906 96906	1	24 19	\$MC535621 \$MC535626 \$MC535627	21246 80063 80063		47 22
M\$35649-222 M\$35649-262 PF\$C3-1-2-38A	96906 96906 72794	1	24 19 25 20 13	\$MC535628 \$MC535630 \$MC535631	80063 80063 80063		46 8 7 47 22 50 45 31 27
SMB535622 SMB535623	21246 21246 21246	1	3 38	SMC535632 11-0111-200	80063 72619	1	
SMB535624 SMB535633 SMB535635	21246 80063 80063	1 1 1	40 42	11-0111-200 11-0112-200 11-0113-200	7 <u>2</u> 619 72619	1	43 44 11
			Ι ΔΤΕςΤ ΝΔΤΙ	NIAL STOCK NUMBER ASSIGNMENTS			

#### LATEST NATIONAL STOCK NUMBER ASSIGNMENTS

STOCK NUMBER	FIG. NO.	ITEM NO.
5940-00-082-4890 5325-00-171-4680 5310-00-543-4652 5310-00-616-2973 6210-00-635-3776 6210-00-819-8660 5810-00-937-1036	1 1 1 1 1 1 2	39 6 17 16 15 14

#### LATEST PART NUMBER ASSIGNMENTS

PART NUMBER	FSCM	FIG. NO.	ITEM NO.
MS25002-21 MS35333-69 MT-3802/ARC 11-3730-0112-201 11-3730-0113-201 3610-2 53-175 79NC1-40	96906 96906 80058 72619 21246 05791 72794 72962	1 2 1 1 1	16 17 1 14 15 39 6 37



# SOMETHING WRONG WITH THIS MANUAL?

THEN. . . JOT DOWN THE DOPE ABOUT IT ON THIS FORM, TEAR IT OUT, FOLD IT AND DROP IT IN THE MAIL!

FROM: (YOUR UNIT'S COMPLETE ADDRESS)

Commander

Stateside Army Depot ATTN: AMSTA-US Stateside, N.J.

10 July 1975

PUBLICATION NUMBER

TEAR ALONG DOTTED LINE

TM 11 E81.0 210 12

DATE TITLE

02 Ton 171

Radar Set AN/200-76

TM 11	<del>5</del> 840 -3	340-12		23 Jan 74 Radar Set AN/2005-76
BE EXACT PIN-POINT WHERE IT IS			REITIS	IN THIS SPACE TELL WHAT IS WRONG AND WHAT SHOULD BE DONE ABOUT IT:
PAGE NO.	PARA- GRAPH	FIGURE NO.	TABLE NO.	AND WHAT SHOULD BE DONE ABOUT IT.
2-25	2-28			Recommend that the installation antenna alignment procedure be changed throughout o specify a 2° IFF antenna lag rather than 1°.
				REASON: Experience has shown that with only a 1° lag, the antenna servo system is too sensitive to wind gusting in excess of knots, and has a tendency to rapidly accelerate and ecclerate as it hunts, causing strain to the drive train. Hunting is minimized by adjusting the lag to 2° without degradation of operation
3-10	3-3		3-1	Item 5, Function column. Change "2 db" to "3db."  REASON: The rejustment procedure for the TRANS POWER
				FAULT indicator calls for a 3 db (500 watts) adjustment to light the TRANS POWER FAULT indicator.
5-6	5 <b>-</b> 8			Add new step f.1 to read, "Replace cover plate removed in the e.1, above."
			<b> </b> 	REASON: To replace the cover plate.
		F03	2	Zone C 3. On J1-2, change "+24 VDC to "+5 VDC."
			73	REASON: This is the output line of the 5 VDC power supply. + 24 VDC is the input voltage.
TYPED NA	ME, GRADE	OR TITLE	E, AND TI	ELEPHONE NUMBER SIGN HERE:
	. M. De			999-1776 SSC M. Do Seritof.

DA . FORM 2028-2 (TEST)

P.S. -- IF YOUR OUTFIT WANTS TO KNOW ABOUT YOUR MANUAL "FIND."
A CARBON COPY OF THIS AND GIVE IT TO YOUR HEADQUARTERS

HISA 1686-75

RECOMMENDED	CHANGES	TO EQUIPMENT	TECHNICAL I	MANUALS
-------------	---------	--------------	-------------	---------

!					RECOMMEND	ED CHAN	GES TO E	EQUIPMENT TECHNICAL MANUALS
	75	3	1	$\mathbb{S}$	SOME	THIG		WRONG WITH THIS MANUAL?
	3			DOPE A	JOT DOWN ABOUT IT ON TEAR IT OUT DROP IT IN	THIS T. FOLD		OUR UNIT'S COMPLETE ADDRESS)
i	<u> </u>	<u>\ \ \ \ \ \ \ \ \ \ \ \ \ \ \ \ \ \ \ </u>		MALL.			DATE	
-	PUBLICATI	TON NUMBE	R			DATE		TITLE
	BE EXACT	rPIN-PO	JINT WHEF	REITIS	IN THIS SPACE	CE TELL W	HAT IS WR	IONG
TEAR ALONG DOTTED LINE	PAGE NO.	PARA- GRAPH	FIGURE NO.	<del>  </del>	AND WHAT SI	HOULD BE	DOME ABO	OUT IT:
	TYPED NAM	Æ. GRADE	OR TITLE	. AND TE	ELEPHONE NUM	BER .	SIGN HER	RE:
1	i						1	

FILL IN YOUR UNIT'S ADDRESS	FOLD BACK	     
DEPARTMENT OF THE ARMY		1
OFFICIAL BUSINESS		
	Commander US Army Electronics Command ATTN: DRSEL-MA-Q Fort Monmouth, New Jersey 07703	TEAR ALONG DOTTED LINE
	FOLD BACK	- !
		1
		ţ
		Į.

#### RECOMMENDED CHANGES TO EQUIPMENT TECHNICAL MANUALS

					, LO CHAN		QUIPMENT TECHNICAL MAN	
$\prod \setminus \zeta$	3	\	S	OME			WRONG WITH THIS	MANUAL?
			THEN.	JOT DOWN	THE	FROM: (Y	OUR UNIT'S COMPLETE ADDRESS)	
			FORM.	ABOUT IT ON TEAR IT OUT	r. FOLD			
	`!!	)[	MAIL!	DROP IT IN	THE	DATE		
PUBLICAT	ION NUMBE	R			DATE		TITLE	
BE EXACT	PARA-	T	TABLE	IN THIS SPACE	CE TELL W HOULD BE	DONE ABO	ONG DUT IT:	
NO.	GRAPH	NO.	NO.					
			!					
l								
TYPED NAM	E, GRADE	OR TITLE	, AND TE	LEPHONE NUM	BER	SIGN HER	E:	

FILL IN YOUR UNIT'S ADDRESS	FOLD BACK	}   
OFFICIAL BUSINESS		 
	Commander US Army Electronics Command ATTN: DRSEL-MA-Q Fort Monmouth, New Jersey 07703	. — TEAR ALONG DOTTED LINE
	FOLD BACK	

REVERSE OF DA FORM 2028-2 (TEST)

1					RECOMMEND	ED CHAN	GES IO E	QUIPMENT TECHNICAL MANUALS	_
	$\prod \setminus \varsigma$	- 3.	\	S	OME'		ag s	WRONG WITH THIS MANUAL?	
	6			DOPE A	. JOT DOWN ABOUT IT ON TEAR IT OUT	THIS	FROM: (Y	OUR UNIT'S COMPLETE ADDRESS)	
i	~	` //	][	IT AND MAIL!	DROP IT IN	THE	DATE		
1	PUBLICATI	ION NUMBE	R	-		DATE	<u> </u>	TITLE	
İ									
1	BE EXACT	1	· · · · ·		IN THIS SPAC	CE TELL W	HAT IS WE	ONG OUT IT:	
1	NO.	PARA- GRAPH	FIGURE NO.	NO.					
1									
1									
1									
į									
٧E									
בם דוו									
TEAR ALONG DOTTED LINE									
DNG E									
R AL									
TEA									
1									
ı									
I									
il									
ì									l
1									
;									
ı									
1									
١	TYPED NAM	E, GRADE	OR TITLE	, AND TE	LEPHONE NUM	BER	SIGN HER	RE:	$\neg$
1									

FILL IN YOUR UNIT'S ADDRESS	FOLD BACK	1
DEPARTMENT OF THE ARMY OFFICIAL BUSINESS		
	Commander US Army Electronics Command ATTN: DRSEL-MA-Q Fort Monmouth, New Jersey 07703	TEAR ALONG DOTTED LINE
	FOLD BACK	- ! !

REVERSE OF DA FORM 2028-2 (TEST)

By Order of the Secretary of the Army:

BERNARD W. ROGERS General, United States Army Chief of Staff

Official:

PAUL T. SMITH

Major General, United States Army

The Adjutant General

#### Distribution:

To be distributed in accordance with DA Form 12-36, Organizational maintenance requirements for C-8157/ARC and MT-3802/ARC.

 $\stackrel{\iota}{\varpropto}$  U.S. Government printing office: 1993 - 342-421/62224

PIN: 032528-000

## This fine document...

Was brought to you by me:



### <u>Liberated Manuals -- free army and government manuals</u>

Why do I do it? I am tired of sleazy CD-ROM sellers, who take publicly available information, slap "watermarks" and other junk on it, and sell it. Those masters of search engine manipulation make sure that their sites that sell free information, come up first in search engines. They did not create it... They did not even scan it... Why should they get your money? Why are not letting you give those free manuals to your friends?

I am setting this document FREE. This document was made by the US Government and is NOT protected by Copyright. Feel free to share, republish, sell and so on.

I am not asking you for donations, fees or handouts. If you can, please provide a link to liberatedmanuals.com, so that free manuals come up first in search engines:

<A HREF=http://www.liberatedmanuals.com/>Free Military and Government Manuals</A>

- SincerelyIgor Chudovhttp://igor.chudov.com/
- Chicago Machinery Movers