TECHNICAL MANUAL

Plastic Laminated Diagrams for Direct and General Support Maintenance RECEIVER-TRANSMITTER, RADIO RT-841/PRC-77 (NSN 5820-00-930-3725) (Part of Radio Set AN/PRC-77)

NOTICE TO USERS

This package contains a questionnaire on the Usability of Plastic laminated Diagrams for maintenance operations. To help us determine the value of these diagrams, please fill out the questionnaire, fold it where shown, end drop it in the mail.

If the questionnaire has been used, you can forward comments using DA Form 2028 (Recommended Changes to Publications and Blank Forms). Send to Commander, US Army Electronics Command, ATTN: DRSEL-MA-Q, Fort Monmouth, New Jersey 07703.

CONTENTS

Figure 7-15.	Receiver-transmitter, receive mode signal
	path, block diagram.
Figure 7-16.	Receiver-transmitter, transmit mode signal
	path, block diagram.
Figure 7-17.	Frequency synthesizer system, block diagram.
Figure 7-18.	Overall chassis interconnection diagram,
	RT-841/PRC-77.

By Order of the Secretary of the Army:

FRED C. WEYAND General, United States Army Chief of Staff

Official:

PAUL T. SMITH Major General, United States Army The Adjutant General

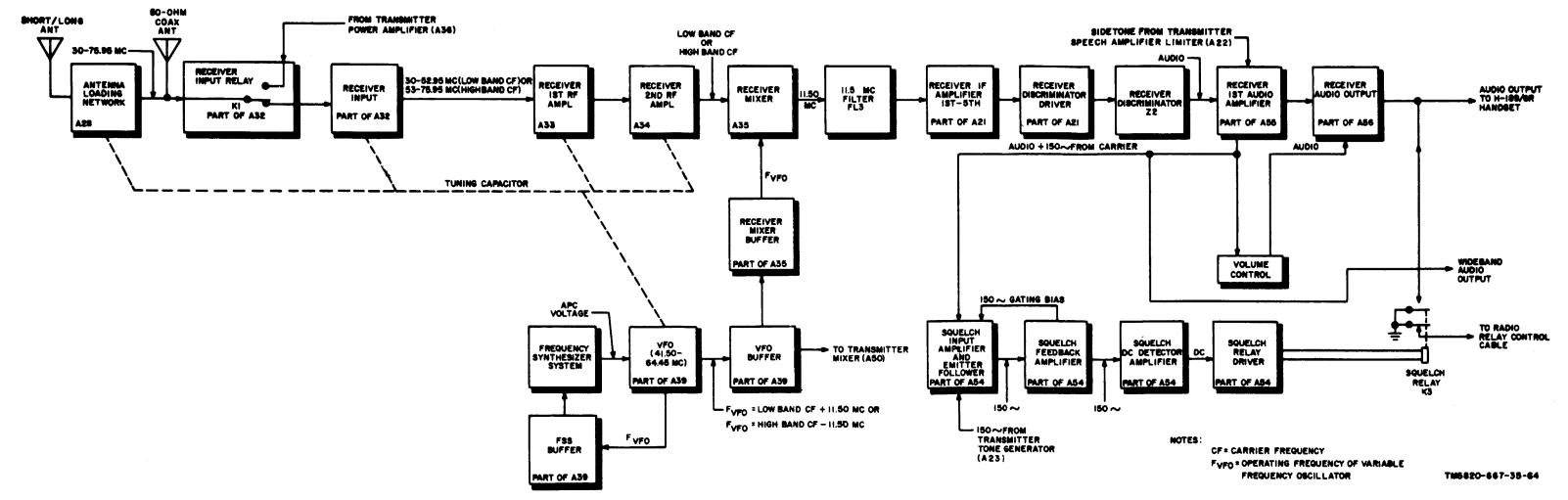


FIGURE 7-15. RECEIVER-TRANSMITTER, RECEIVE MODE SIGNAL PATH, BLOCK DIAGRAM.

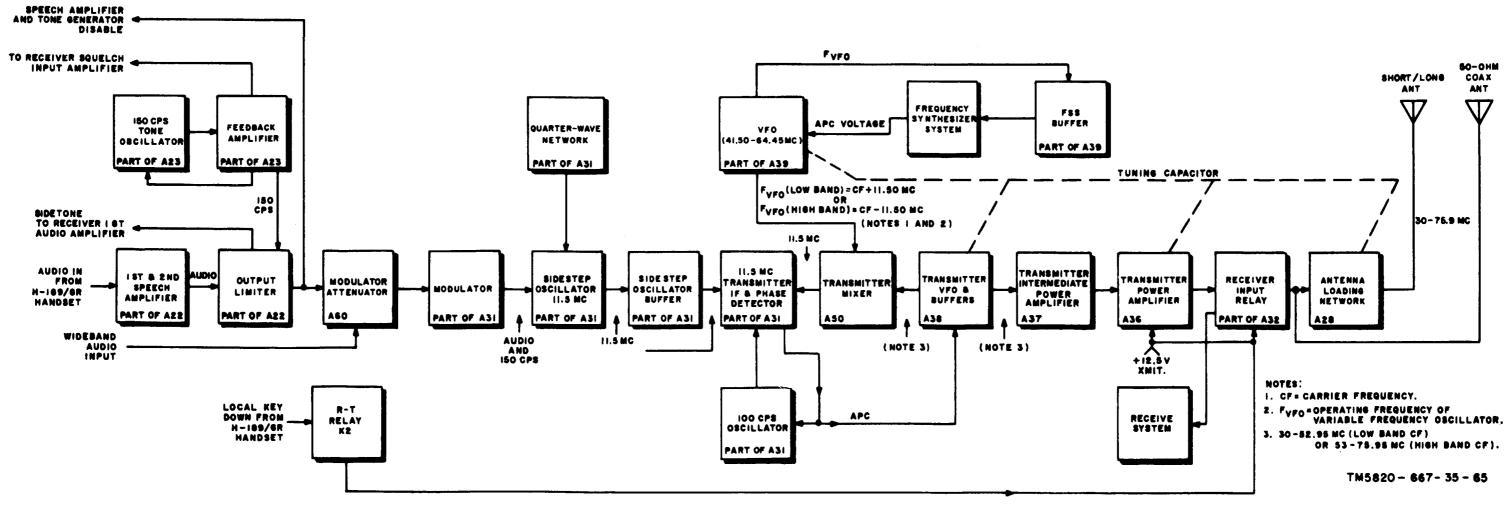
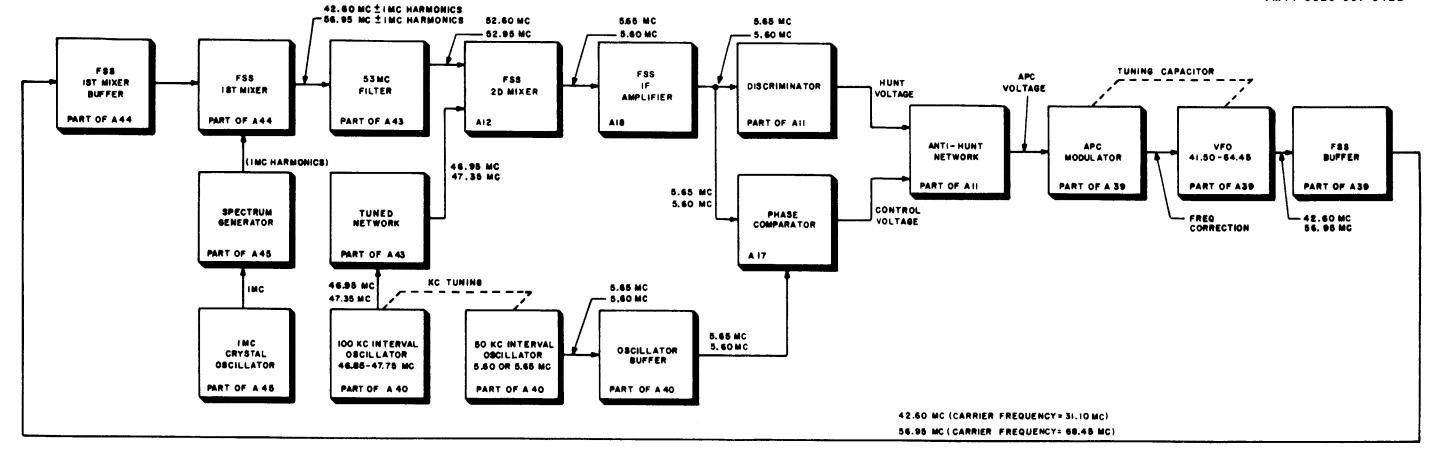


FIGURE 7-16. RECEIVER- TRANSMITTER, TRANSMIT MODE SIGNAL PATH, BLOCK DIAGRAM.



NOTES:

- 1. TWO RT-841/PRC-77 CARRIER FREQUENCIES ARE USED TO ILLUSTRATE THE FREQUENCY RELATIONSHIPS OF THE FSS 31.10 MC (LOW BAND), AND 68.45 MC (HIGH BAND). FREQUENCIES ASSOCIATED WITH THE LOW BAND CARRIER ARE INDICATED ABOVE THE FREQUENCIES ASSOCIATE WITH THE HIGH BAND CARRIER.
- 2. FSS DENOTES FREQUENCY SYNTHESIZER SYSTEM.

TM 5820 - 667 - 35 - 66

FIGURE 7-17. FREQUENCY SYNTHESIZER SYSTEM, BLOCK DIAGRAM.

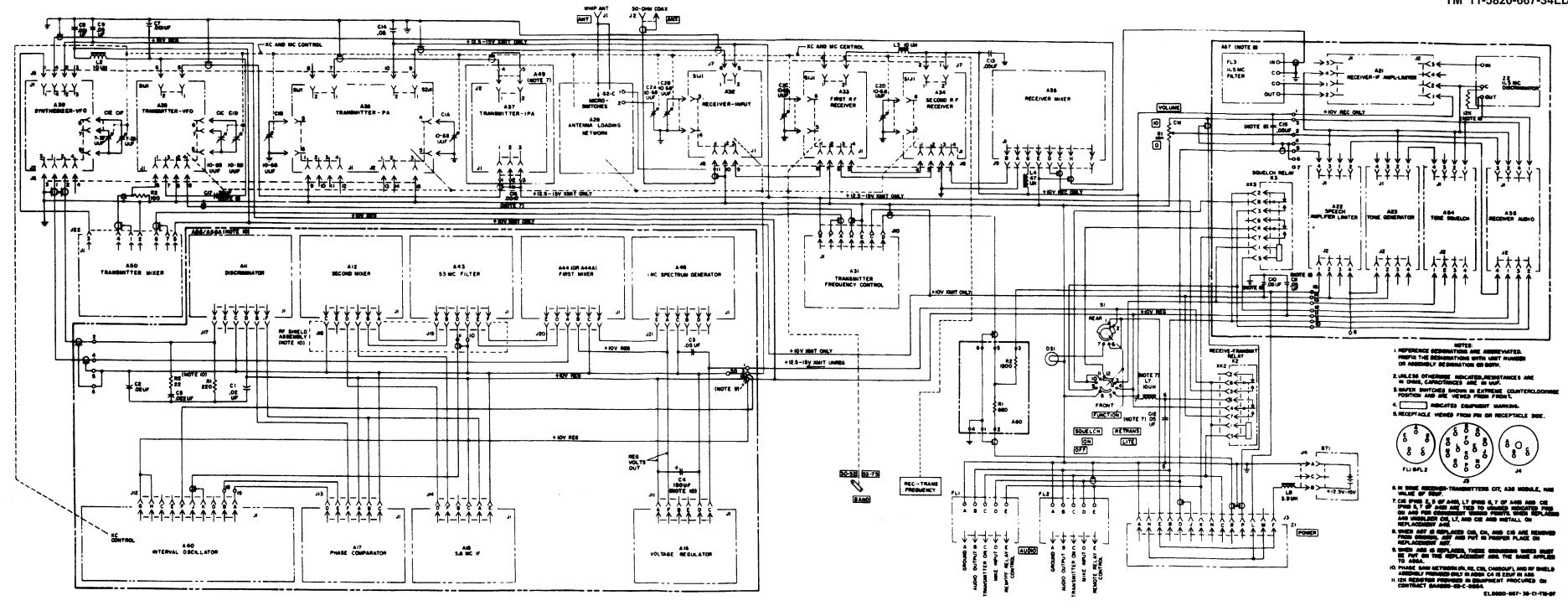


FIGURE 7-18. OVERALL CHASSIS INTERCONNECTION DIAGRAM, RT-841/PRC-77

This fine document...

Was brought to you by me:



<u>Liberated Manuals -- free army and government manuals</u>

Why do I do it? I am tired of sleazy CD-ROM sellers, who take publicly available information, slap "watermarks" and other junk on it, and sell it. Those masters of search engine manipulation make sure that their sites that sell free information, come up first in search engines. They did not create it... They did not even scan it... Why should they get your money? Why are not letting you give those free manuals to your friends?

I am setting this document FREE. This document was made by the US Government and is NOT protected by Copyright. Feel free to share, republish, sell and so on.

I am not asking you for donations, fees or handouts. If you can, please provide a link to liberatedmanuals.com, so that free manuals come up first in search engines:

Free Military and Government Manuals

- SincerelyIgor Chudovhttp://igor.chudov.com/
- Chicago Machinery Movers