(Supersedes LO 55-2210-223-12/ LO 45A2-2-14-31 LC-1, 30 December 1986)

LOCOMOTIVE, DIESEL-ELECTRIC 56-1/2-INCH GAGE, 60-TON, 500 HP 0-4-4-0 WHEEL, MODEL RS-4-TC-1A NSN 2210-01-158-2978

References: TM 55-210-223-12 and FEDERAL SUPPLY CATALOG C9100-1L

REPORTING OF ERRORS AND RECOMMENDING IMPROVEMENTS

You can help improve this manual. If you find any mistakes or if you know of a way to improve the procedures, please let us know. Mail your letter, DA Form 2028 (Recommended Changes to Publications and Forms), directly to: US Army Troop Support Command, ATTN: AMSTR-MMTS, 4300 Goodfellow Blvd., St. Louis, MO 63120-1798. A reply will be furnished directly to you.

DISTRIBUTION STATEMENT A - Approved for public release; distribution is unlimited.

NOTES

This LO is for crew (C) or unit (0) maintenance. Lube intervals (on-condition or hard-time) and the related task-hour times are based on normal operation. The task-hour time specified is the time you need to do all the services prescribed for a particular interval. On-condition (OC) oil sample intervals shall be applied unless changed by Joint Oil Analysis Program (JOAP) laboratory. Change the hard time interval if your lubricants are contaminated or if you are operating the equipment under adverse operating conditions including longer-than-usual operating hours.

The hard time interval may be extended during periods of low activity. If extended, adequate preservation precautions must be taken. Hard time intervals will be applied in the event JOAP laboratory support is not available.

WARNING - Drycleaning fluid is flammable. Do not use near a flame or excessive heat. Use only with adequate ventilation. Avoid prolonged breathing of vapors and minimize skin contact.

Clean fittings before lubricating. Clean parts and around filler hoses with drycleaning SOLVENT(SD), type II or equivalent. Dry before lubricating.

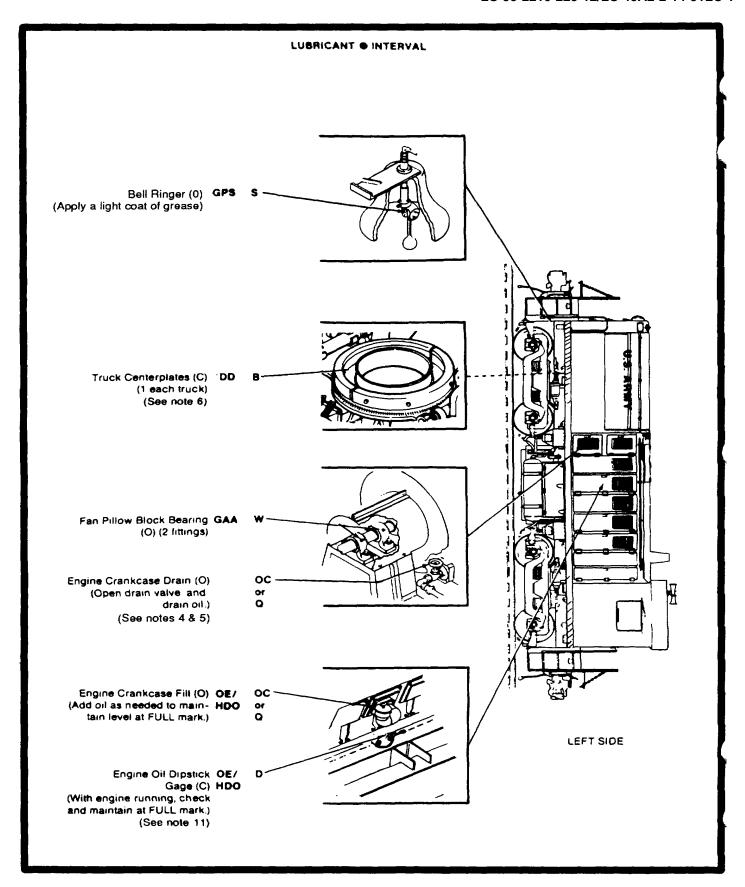
Lubricate points indicated by dotted arrow shaft on both sides of equipment.

Lubricate after washing.

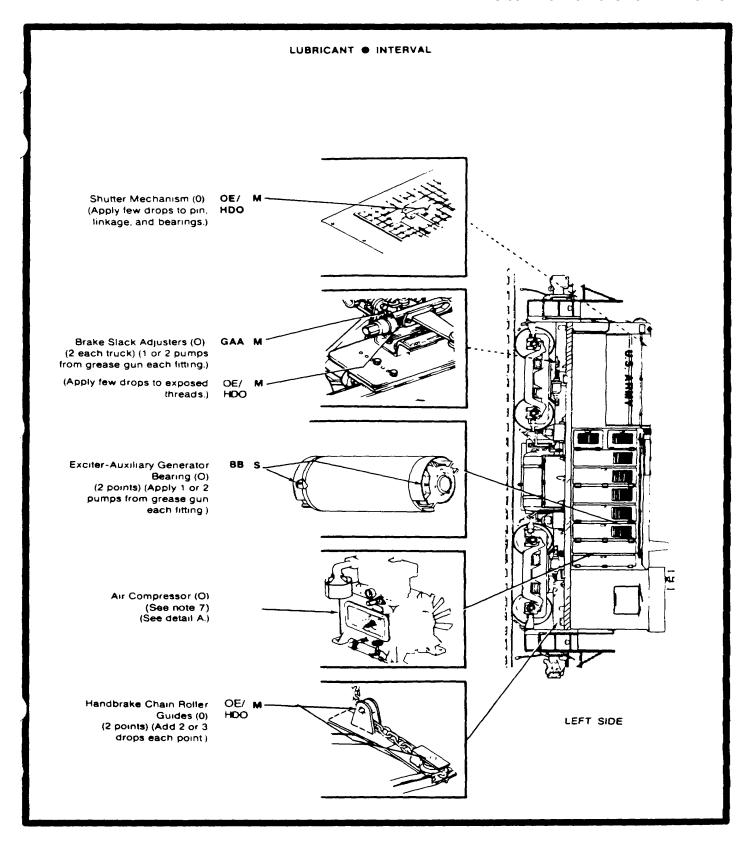
Normally drain crankcase when hot. Fill and check level.

The lowest level of maintenance authorized to lubricate a point is indicated by one of the following. (C) Operator/Crew, (0) Unit Maintenance, or (F) Intermediate Direct Support Maintenance.

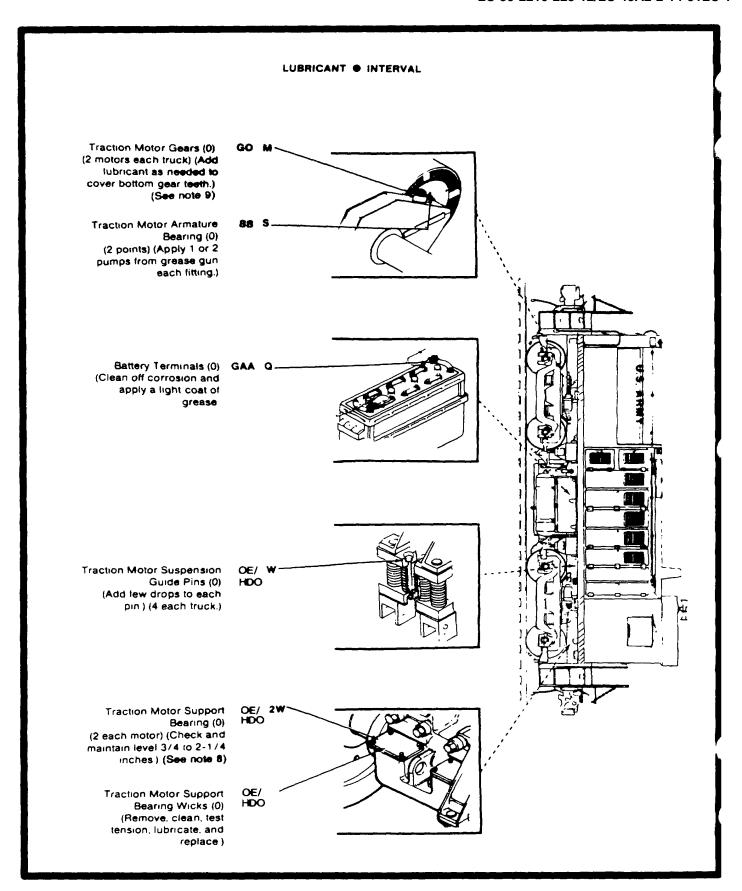
TOTAL TA	SK-HR	TOTAL TASK-HR	
INTERVAL	TASK-HR	INTERVAL	TASK-HR
D	1.0	Q	1.5
W	0.5	S	0.2
2W	0.2	В	10.0
M	2.0		

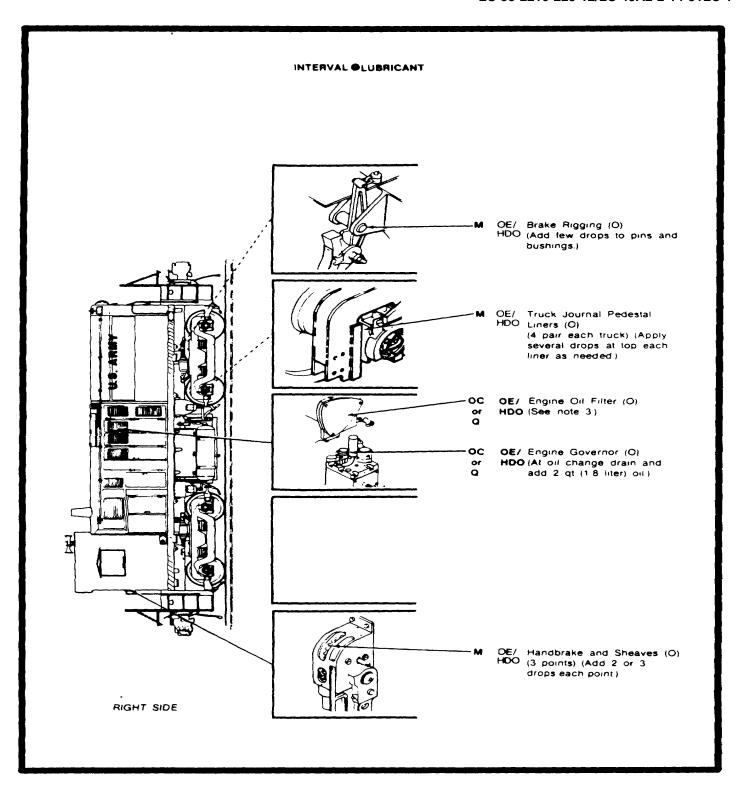


Card 2 of 10

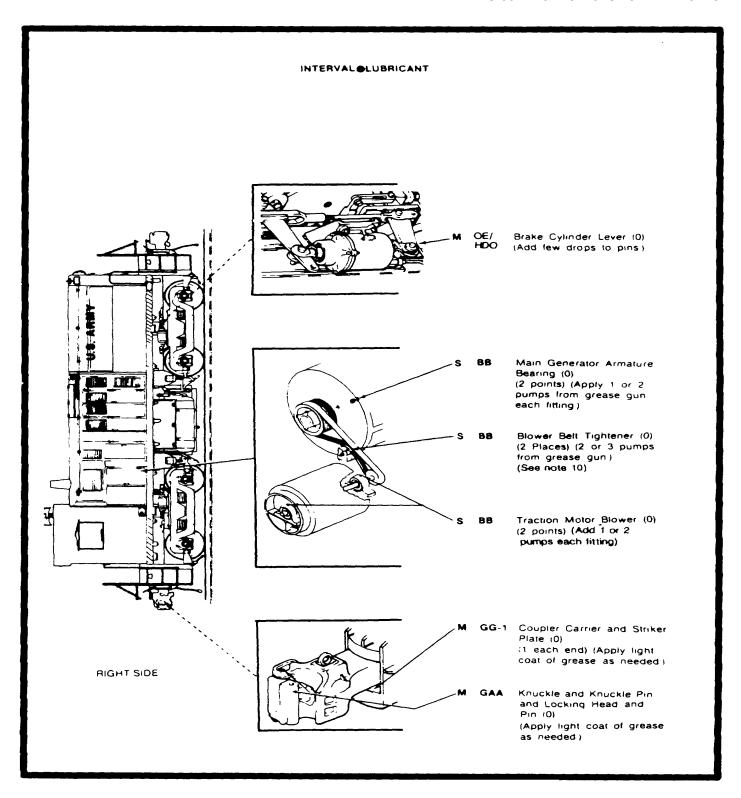


Card 3 of 10





Card 5 of 10



Card 6 of 10

LUBRICANT @ INTERVAL

INTERVAL OLUBRICANT

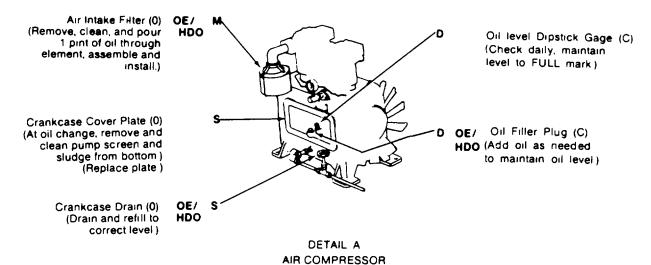


Table 1. Lubricant Table for Locomotive

Temperature Range	Lubricant MIL. Symbol (NATO CODE) Specification	Capacity	Interval	Task-hour
Above 0° F (-18° C)	OE/HDO-15/40 (0-1236) MIL-L-2104	ENG. CRKC 59 gal (227 L)	Q	2.5
Above 0° F (-18° C)	OE/HDO-15/40 (0-1236) MIL-L-2104	AIR CPRSR CRKC 14-3/4 qt (13.94 L)	S	0.5
-65° to 0° F (-50° to -18° C)	OEA (0-183) MIL-L-46167	ENG CRKC 59 gal (227 L)	Q	2.5
-65° to 0° F (-50° to -18° C)	OEA (0-183) MIL-L-46167	AIR CPRSR CRKC 14-3/4 qt (13.94 L)	S	0.5
Above 0° F (-18° C)	OE/HDO-15/40 (0-1236) MIL-L-2104	ENG. GOV 2 qt (1.8 L)	Q	1.5
-65° to 0° F (-50° to -180 C)	OEA (0-183) MIL-L-46167	ENG. GOV 2 qt (1.8 L)	Q	1.5

Table 1. Lubricant Table for Locomotive (cont)

Temperature Range	Lubricant MIL. Symbol (NATO CODE) Specification	Capacity	Interval	Task-hour
Above 0° F (-18° C)	GO - 80/90 (0-226) MIL-L-2105	•	•	•
-65° to 0° F (-50° to -18° C)	GO-75 (0-186) MIL-L-2105	•	•	•
ALL TEMPERATURES	GAA MIL-G-10924	•	•	•
ALL TEMPERATURES (G-408)	GG-1 VV-G-671	•	•	•
ALL TEMPERATURES (G-392) MIL-G4343	GPS	•	•	•
ALL TEMPERATURES	BB SHELL-RA-71005	•	•	•
ALL TEMPERATURES	DD SHELL 72777	•	•	•
●●••ARCTIC OPERATION				

NOTES:

- Refer to specific lubrication procedure.
- For arctic operation, refer to FM 9-207.

NOTES:

	INTERVALS					
	Intervals given are for normal operation					
D-Daily (10 hr)	W-Weekly (50 hr)	2W-2 Weeks (75 hr)	M-Monthly (100 hr)	Q-Quarterly (3 months) (250 hr)	S-Semi-annually (6 months) (500 hr)	B-Bi-annually (24 months) (2000 hr)

- 1. FOR OPERATIONS OF EQUIPMENT IN PROTRACTED COLD TEMPERATURES BELOW -4° F (-20° C). Remove lubricants prescribed in the key for temperatures above -4 F (-20° C). Lubricate with lubricants specified in the key for temperatures 0° to -65° F (-18° to 500 C).
- **2. OIL CAN POINTS**. Monthly lubricate all exterior hinges, latches, pins, clevises, springs, and exposed threaded surfaces with OE/HDO oil, excepting similar parts requiring other lubrication as shown on charts.
- **3. ENGINE OIL FILTER.** Oil filter replacement interval shall aline with on-condition JOAP or hard time oil change requirements. See notes 4 and 5. Remove filter elements, clean housings, install new elements, fill crankcase, operate engine for 5 minutes, check for leaks, check crankcase oil level and bring to FULL mark.
- **4. ENGINE OIL**. A sample of the oil shall be sent to a JOAP laboratory for analysis at an interval of 25 hours or 30 days, as prescribed by DA PAM 738-750 or TB 43-106. Refer to AR 700-132 for sampling requirements.
- **5. JOAP LABORATORY SUPPORT**. When JOAP laboratory support is not available, drain and refill crankcase oil at 250 hours/quarterly.
- 6. TRUCK CENTERPLATE. When condition of graphite lubricant indicates, replace lubricator.
- **7. AIR COMPRESSOR**. Semi-annually drain and refill. Bring to FULL mark on compressor oil level dipstick gage. Operate compressor for 5 minutes, check for leaks, recheck oil level, and bring to proper level.
- **8. TRACTION MOTOR SUPPORT BEARINGS**. Use a flexible gage to check and maintain every 2 weeks (2W) lubricant level to 2-1/4 inches (57 mm).
- **9. TRACTION MOTOR GEAR TEETH**. Monthly inspect condition of teeth through gear case lid. If teeth appear dry or bright, replenish lubricant supply GO sufficient to cover bottom gear teeth.
- **10. BLOWER MOTOR TIGHTENER.** There is a grease fitting on each side of the inner hub of the idler wheel. Pump until grease is visible. It may be necessary to remove the belt guard to reach the fittings.
- **11. ENGINE OIL DIPSTICK GAGE**. Engine oil level can be checked with engine running or stopped. When checking oil level use appropriate side of gage, ENGINE RUNNING or ENGINE STOPPED.

Copy of this Lubrication Order will remain with the equipment at all times; instructions contained herein are mandatory.

By Order of the Secretary of the Army:

Official:

GORDON R. SULLIVAN General, United States Army Chief of Staff

MILTON H. HAMILTON Administrative Assistant to the Secretary of the Army 0D47

MERRILL A. McPEAK, General USAF Chief of Staff

Official:

CHARLES C. McDONALD General, USAF Commander, Air Force Logistics Command

DISTRIBUTION:

To be distributed in accordance with DA Form 12-25E, (qty rqr block no. 2551)

Pin: 061047-25774

Card 10 of 10

RECOMMENDED CHANGES TO EQUIPMENT TECHNICAL PUBLICATIONS					
SOMETHING WRONG WITH THIS PUBLICATION?					
THEN JOT DOWN THE DOPE ABOUT IT ON THIS FORM, CAREFULLY TEAR IT OUT, FOLD IT AND DROP IT IN THE MAIL! DATE SENT					
1 6					
PUBLICATION NUMBER	PUBLICATION E	NATE PUBLICATION TITLE			
BE EXACT. PIN-POINT WHERE IT IS PAGE PARA- FIGURE TABLE	IN THIS SPACE TELL AND WHAT SHOULD	WHAT IS WRONG			
PAGE GRAPH FIGURE NO.					
PRINTED NAME, GRADE OR TITLE, AND TELEPHONE NUMBER SIGN HERE:					

DA 150% 2028-2

PREVIOUS EDITIONS • ARE OBSOLETE.

P.S.—IF YOUR OUTFIT WANTS TO KNOW ABOUT YOUR RECOMMENDATION MAKE A CARBON COPY OF THIS AND GIVE IT TO YOUR HEADQUARTERS.

PIN: 061047

This fine document...

Was brought to you by me:



<u>Liberated Manuals -- free army and government manuals</u>

Why do I do it? I am tired of sleazy CD-ROM sellers, who take publicly available information, slap "watermarks" and other junk on it, and sell it. Those masters of search engine manipulation make sure that their sites that sell free information, come up first in search engines. They did not create it... They did not even scan it... Why should they get your money? Why are not letting you give those free manuals to your friends?

I am setting this document FREE. This document was made by the US Government and is NOT protected by Copyright. Feel free to share, republish, sell and so on.

I am not asking you for donations, fees or handouts. If you can, please provide a link to liberatedmanuals.com, so that free manuals come up first in search engines:

Free Military and Government Manuals

- SincerelyIgor Chudovhttp://igor.chudov.com/
- Chicago Machinery Movers