**LUBRICATION ORDER**26 APR 84

CRANE, WHEEL MOUNTED; 20-TON AT
10 FT-RADIUS, 2 ENGINES, DIESEL ENGINE DRIVEN,
4 x 4, AIR TRANSPORTABLE, 3 PHASE W/BLADE,
BULLDOZER, EARTH W/BLOCK, TACKLE, 20-TON
W/BOOM, CRANE 30 FT (AMERICAN HOIST AND
DERRICK MODEL 2380) (NSN 3810-00-763-7728) AND
(MODEL 2385) (NSN 3810-00-043-5354)

Reference: TM 5-3810-232-12, AND FEDERAL SUPPLY CATALOG C9100-IL.

Intervals (on-condition or hard time) and the related man-hour times are based on normal operation. The man-hour time specified is the time you need to do all the services prescribed for a particular interval. On condition (OC) oil sample intervals shall be applied unless changed by the Army Oil Analysis Program (AOAP) laboratory. Change the hard time interval if your lubricants are contaminated or if you are operating the equipment under adverse operating conditions, including longer-than-usual operating hours. The hard time interval may be extended during periods of low activity. If extended, adequate preservation precautions must be taken. Hard time intervals will be applied in the event AOAP laboratory support is not available.

#### WARNING

Dry cleaning fluid is flammable. Do not use near a flame or excessive heat. Use only with adequate ventilation. Avoid prolonged breathing of vapors and minimize skin contact. Clean parts or fittings with dry cleaning solvent (SD), Type II or equivalent. Dry before lubricating. Dotted arrow shafts indicate lubrication on both sides of equipment. A dotted circle indicates a drain below. Relubricate all items found contaminated after fording or washing.

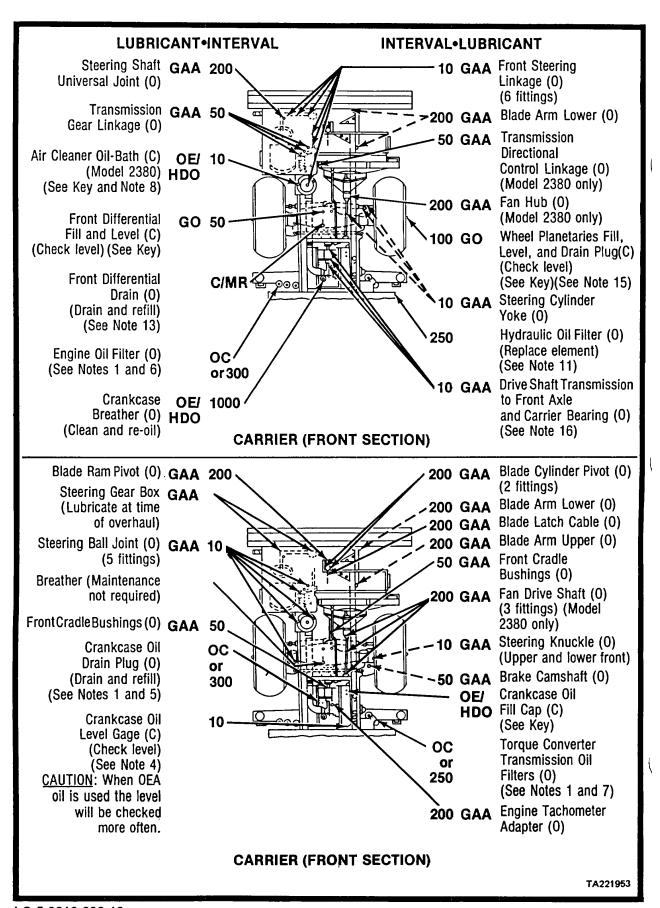
The lowest level of maintenance authorized to lubricate a point is indicated by one of the following symbols as appropriate: Operator/Crew (C); and Organizational Maintenance (O).

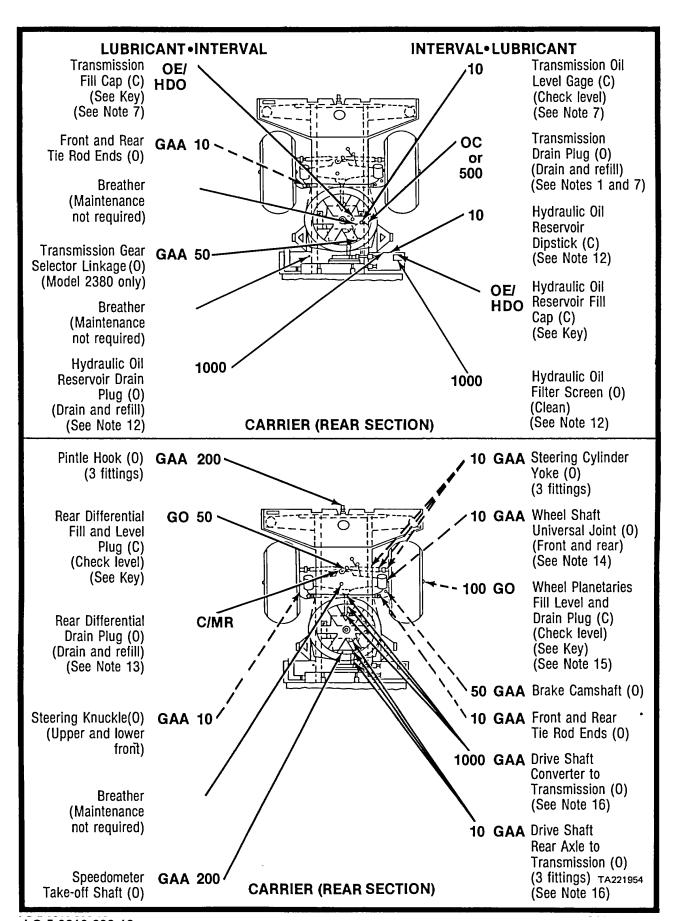
Reporting errors and recommending improvements. You can help improve this manual. If you find any mistakes or if you know of a way to improve the procedures, please let us know. Mail your letter or DA Form 2028 (Recommended Changes to Publications and Blank Forms) direct to: Commander, US Army Tank-Automotive Command, ATTN: DRSTA-MB, Warren, MI 48090. A reply will be furnished to you.

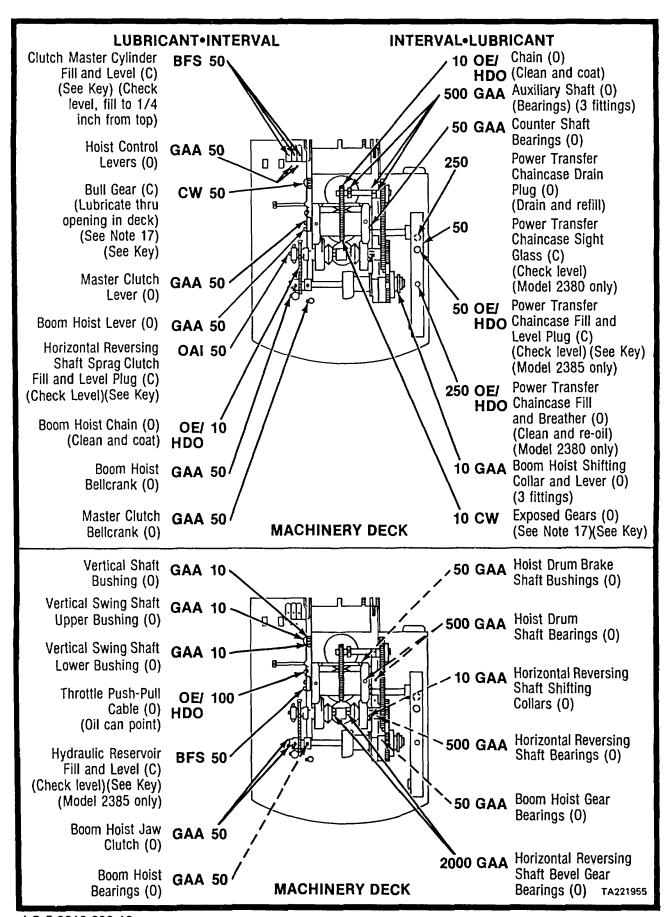
\*The time specified is the time required to perform all services at the particular interval (on-condition or hard times).

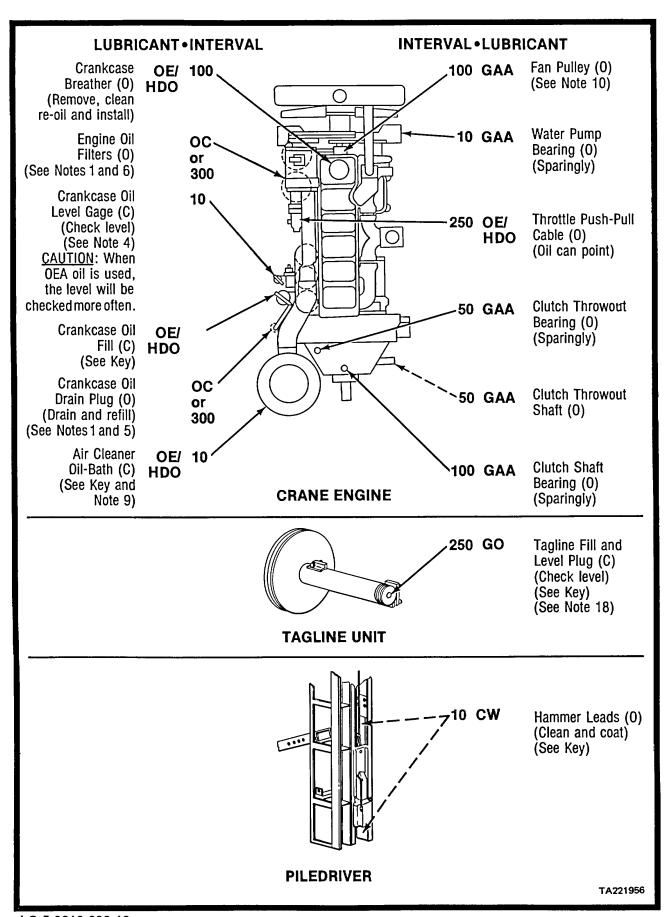
*TOTAL MAN-HOURS		*TOTAL MAN-HOURS		
INTERVAL	MAN-HOURS	INTERVAL	MAN-HOURS	
5	0.5	250	2.4	
10	1.9	300	1.6	
50	1.0	500	0.6	
100	1.5	1000	1.8	
200	0.8	2000	0.1	TA221952

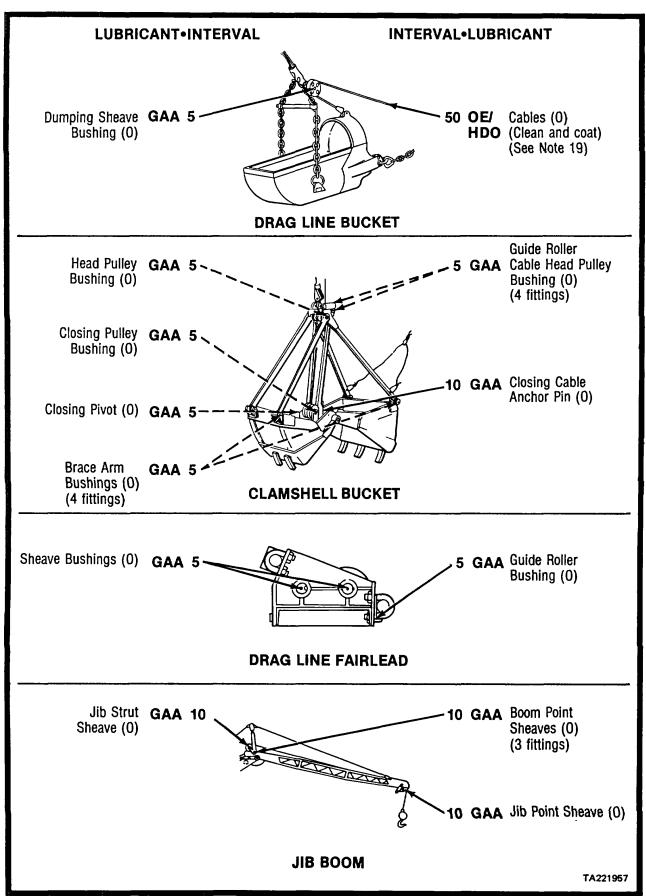
LO 5-3810-232-12

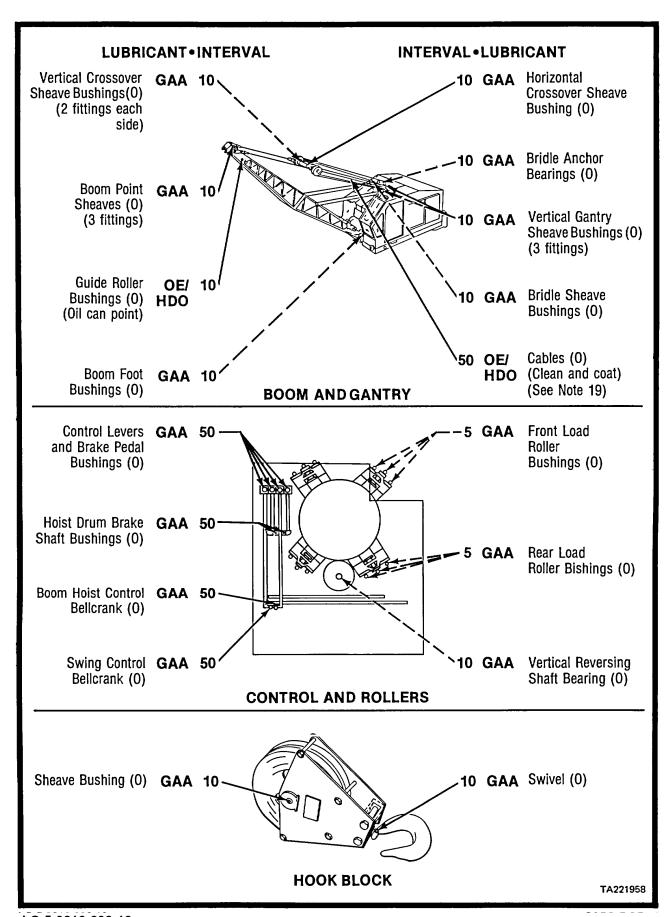












	_	*KEY			
TEMPERATURES			T		
	+40° to -15°F	Above + 15°F			
	(+4° to -26°C)	(Above -9°C)	CAPACITY	LUBRICANTS	
C/MR - Condition Monitor  OC - On	<b>OE/HDO</b> 10	<b>OE/HDO</b> 30		<ul> <li>Lubricating         Oil, Internal         Combustion         Engine, Tactical Service</li> </ul>	OE/ HDO
OEA Condition (AOAP)  Intervals				<ul> <li>Lubricating</li> <li>Oil, Internal</li> <li>Combustion,</li> <li>Arctic</li> </ul>	OEA
given are in hours			22 qts. (20.8 L)	- Carrier Engine Crankcase	
of normal operation.			21 qts. (19.8 L)	- Crane Engine Crankcase	
For Arctic operation refer to F			3 qts. (2.8 L)	- Power Transfer Chain Case Model 2380	
Arctic opera			4 qts. (3.7 L)	- Power Transfer Chain Case Model 2385	
For				- Oil Can Points (See Note 3)	
			2 qts. (1.9 L)	- Crane Engine Air Cleaner	
			5 qts. (4.7 L)	- Carrier Engine Air Cleaner	
			26 qts.	- Transmission	
				- Hydraulic System Model 2380	
			(193 L) 36 gal. (126 L)	Model 2385	
		er	(4.7 L)  26 qts. (24.6 L)  51 gal. (193 L) 36 gal. (126 L)	Engine Air Cleaner  - Transmission  - Hydraulic System Model 2380	*\$00 \

<sup>\*</sup>See Note 20 for lubricant specification number.

TA221959

			*KEY			
			EXPECTED TEMPERATURES			
	LUBRICANTS	CAPACITY	Above + 15°F (Above -9°C)	+40° to -15°F (+4° to -26°C)	+40° to -65°F (+4° to -54°C)	INTERVALS
GO	- Lubricating Oil, Gear,		<b>GO</b> 80W/90	<b>GO</b> 80W/90	<b>GO</b> 75W	C/MR - Condition Monitor
	Multipurpose					OC - On Condition
	- Front Differential	22 qts. (20.8 L)				(AOAP)
	- Rear Differential	22 qts. (20.8 L)				
	- Wheel Planetaries	8 qts. (7.6 L)				
	- Tagline	4 qts. (3.7 L)				Intervals
OAI	- Lubricating Oil, Instruments		ALL TEMPERATURES			given are in hours
	- Reversing Shaft Sprag Clutch	2 oz. (0.059 L)				
CW	- Lubricating Oil, Chain, Wire Rope, Exposed Gear		CW-IIB	CW-IIB	CW-IIB	For Arctic operation operation.
BFS	- Brake Fluid, Silicone, Automotive					
	- Clutch Master Cylinder		ALL TEMPERATURES			
	- Hydraulic Reservoir Model 2385					
GAA	- Grease, Automotive and Artillery		ALL TEMPERATURES			

See Note 20 for lubricant specification number.

TA221960

#### NOTES:

1. ARMY OIL ANALYSIS PROGRAM (AOAP). For Active Army units, obtain samples from engine and automatic transmission every 50 hours of operation or 60 days (whichever comes first).

Reserve and National Guard activities will use 50 hours or 120 days as the prescribed sample intervals. Reserve and National Guard equipment in frequent use during active training period will adhere to the schedule for Active Army units. As a minimum, one sample from each unit's two week active training period will be submitted for each item of equipment. Send these samples to the nearest AOAP laboratory. Refer to TB 43-0210 for sampling instructions. When or if AOAP laboratory support is unavailable, hard time intervals will apply.

#### NOTE

- Do not hold oil samples. Submit oil samples as soon as they have been taken.
- Seasonal oil changes will be made due to expected temperatures. (See Key.)
- 2. FOR OPERATION OF EQUIPMENT in PROTRACTED COLD TEMPERATURES BELOW-15°F (-26°C). Remove lubricants prescribed in Key for temperatures above -15°F (-26°C). Relubricate with lubricants specified in Key for temperatures below -15°F (-26°C). If OEA lubricant is required to meet the temperature ranges prescribed in the Key, OEA lubricant is to be used in place of OE/HDO-10 lubricant for all temperature ranges where OE/HDO-10 is specified in the Key.
- 3. OIL CAN POINTS. Each 50 hours lubricate throttle and governor linkage, control linkage, clutch pedal linkages, transmission shift linkage, counterweight lowering roller, latches, hinges, pins, clevises, and all exposed adjusting threads with OE/HDO.

- 4. CRANKCASE OIL LEVEL HOT OR COLD CHECK (CARRIER AND CRANE). Cold engine, oil level should be at high mark on dipstick. Hot engine, oil level must be between high and low marks on dipstick (allow to set 5 minutes before checking).
- 5. CRANKCASE OIL (CARRIER AND CRANE). Oil is to be changed each time an engine oil change is directed by AOAP laboratory. When AOAP laboratory support is not available, change oil each 300 hours. Drain when lubricant is warm.
- 6. ENGINE OIL FILTER (CARRIER AND CRANE). Filter element is to be replaced each time an engine oil change is directed by AOAP laboratory. After installing new filter element, fill crankcase, operate engine 5 minutes, check housing for leaks, check crankcase oil level and bring to full mark. When AOAP laboratory support is not available, install new filter element each 300 hours.
- 7. TRANSMISSION AND TRANSMISSION OIL FILTER (MODEL 2380). Check level each 10 hours with engine running at 500-600 RPM, oil temperature at 180°F (82°C) to 200°F (93°C) with transmission in neutral. Maintain oil level at "FULL" mark. Oil and oil filter element are to be changed each time a transmission oil change is directed by AOAP laboratory. Remove filter element, clean filter housing, install new filter element and seal. After replacement, fill transmission to low mark. With engine running, oil at operating temperature, and transmission in neutral (to fill lines and converter) add oil to bring to "FULL" mark. Operate for 5 minutes and check for leaks. When AOAP laboratory support is not available, change transmission oil each 500 hours and transmission oil filter element each 250 hours.
- 8. AIR CLEANER OIL-BATH (MODEL 2380). Each 10 hours, refill reservoir to level mark. Each 250 hours disassemble entire unit, clean, re-oil and assemble.
- 9. AIR CLEANER OIL-BATH (CRANE ENGINE). Each 10 hours, refill reservoir to level mark. Each 100 hours disassemble entire unit, clean, re-oil and assemble.

TA221961

### **NOTES - CONTINUED:**

- 10. FAN PULLEY (CRANE ENGINE). Remove plug and insert fitting. Lubricate and reinstall plug.
- 11. HYDRAULIC OIL FILTER. Each 250 hours, remove filter element, clean filter shell and install new filter element. After replacement, operate hydraulic system for 5 minutes, check for leaks, check level and bring to "FULL" mark.
- 12. HYDRAULIC OIL RESERVOIR. Relieve pressure in reservoir before removing dipstick to check level. Each 10 hours check level. Maintain oil level at "FULL" mark. Each 1000 hours drain hydraulic system, clean fill cap and oil filter screen. Remove filter element, clean filter shell, and install new filter element. Refill reservoir with OE/HDO 10, operate hydraulic system for 5 minutes, check for leaks, check level and bring to "FULL" mark.
- 13. FRONT DIFFERENTIAL/REAR DIFFERENTIAL. Each 50 hours check level. Change gear lubricant only when required by maintenance repair action, contamination by water, or other foreign material. After refill, operate for 5 minutes, check for leaks and bring oil level to fill and level plug opening.
- 14. WHEEL SHAFT UNIVERSAL JOINTS. Using outriggers, raise machine. Turn front and rear wheels full left or right until grease plugs, located in top and bottom of wheel shaft U-joint trunnions, are visible. Remove plug (2 each wheel) and install fittings. Lubricate and reinstall plugs.
- 15. WHEEL PLANETARIES. Each 100 hours rotate wheel until plug is horizontal with center line of axle. Remove plug, check level and reinstall plug. Change gear lubricant only when required by maintenance repair action, contamination by water, or other foreign material. Rotate wheel until plug is at bottom center, remove plug and drain. Rotate wheel back to level point, fill and reinstall plug. After refill, operate for 5 minutes, check for leaks, and bring oil level to fill and level plug opening.
- 16. DRIVE SHAFTS. Remove plug and insert fittings. Lubricate and reinstall plug.

- 17. EXPOSED GEARS/BULL GEAR. Keep exposed gears and pinions coated with CW in sufficient amount to keep bright metal from showing.
- 18. TAGLINE HOUSING. Keep tagline housing 1/2 full of GO. Do not overfill.
- 19. CABLES. Each 5 hours clean and coat all cables with OE/HDO, except those coming in constant contact with dirt and excavated material.
- 20. LUBRICANTS. The following is a list of lubricants with military symbols and applicable specification numbers.

OE/HDO	MIL-L-2104
OEA	MIL-L-46167
GO	MIL-L-2105
BFS	MIL-B-46176
GAA	M IL-G-10924
(SD), Type II	P-D-680
OAI	MIL-L-6085
CW	VV-L-751

Copy of this Lubrication Order will remain with the equipment at all times, instructions contained herein are mandatory.

By order of the Secretary of the Army:

JOHN A. WICKHAM, JR. General, United States Army Chief of Staff

OFFICIAL:

ROBERT M. JOYCE Major General, United States Army The Adjutant General

## DISTRIBUTION:

To be distributed in accordance with DA Form 12-25B, Operator and Organizational maintenance requirements for WHEEL MOUNTED CRANE.

TA221962

LO 5-3810-232-12

\$\triangle U.S. GOVERNMENT PRINTING OFFICE: 1998-432-760/80006

PIN: 050775-000

## This fine document...

Was brought to you by me:



# <u>Liberated Manuals -- free army and government manuals</u>

Why do I do it? I am tired of sleazy CD-ROM sellers, who take publicly available information, slap "watermarks" and other junk on it, and sell it. Those masters of search engine manipulation make sure that their sites that sell free information, come up first in search engines. They did not create it... They did not even scan it... Why should they get your money? Why are not letting you give those free manuals to your friends?

I am setting this document FREE. This document was made by the US Government and is NOT protected by Copyright. Feel free to share, republish, sell and so on.

I am not asking you for donations, fees or handouts. If you can, please provide a link to liberatedmanuals.com, so that free manuals come up first in search engines:

<A HREF=http://www.liberatedmanuals.com/>Free Military and Government Manuals</A>

- SincerelyIgor Chudovhttp://igor.chudov.com/
- Chicago Machinery Movers