LUBRICATION ORDER

LO 10-3930-243-12

22 February 84

(Supersedes LO 10-3930-243-12-1, -2, and -3, 24 JANUARY 1975)

TRUCK, LIFT, FORK, DIESEL ENGINE:
PNEUMATIC TIRED WHEELS; ROUGH TERRAIN;
10,000 LB CAPACITY, 24 INCH LOAD CENTER
(PETTIBONE-MULLIKEN MODEL RTL10, ARMY
MODEL MHE-199) (NSN 3930-00-903-0899) AND
(MODEL RTL10-1, ARMY MODEL MHE-215)
(3930-00-465-5869)

Reference: TM 10-3930-243-12 and FEDERAL SUPPLY CATALOG C9100-IL.

Intervals (on-condition or hard time) and the related man-hour times are based on normal operation. The man-hour time specified is the time you need to do all the services prescribed for a particular interval. On condition (OC) oil sample intervals shall be applied unless changed by the Army Oil Analysis Program (AOAP) laboratory. Change the hard time interval if your lubricants are contaminated or if you are operating the equipment under adverse operating conditions, including longer-than-usual operating hours. The hard time interval may be extended during periods of low activity. If extended, adequate preservation precautions must be taken. Hard time intervals will be applied in the event AOAP laboratory sup port is not available.

WARNING

Dry cleaning fluid is flammable. Do not use near a flame or excessive heat. Use only with adequate ventilation. Avoid prolonged breathing of vapors and minimize skin contact.

Clean parts or fittings with dry cleaning solvent (SD), Type II or equivalent. Dry before lubricating. Dotted arrow shafts indicate lubrication on both sides of equipment. A dotted circle indicates a drain below. Relubricate all items found contaminated after fording or washing.

The lowest level of maintenance authorized to lubricate a point is indicated by one of the following symbols as appropriate: Operator/Crew (C); and Organizational Maintenance (O).

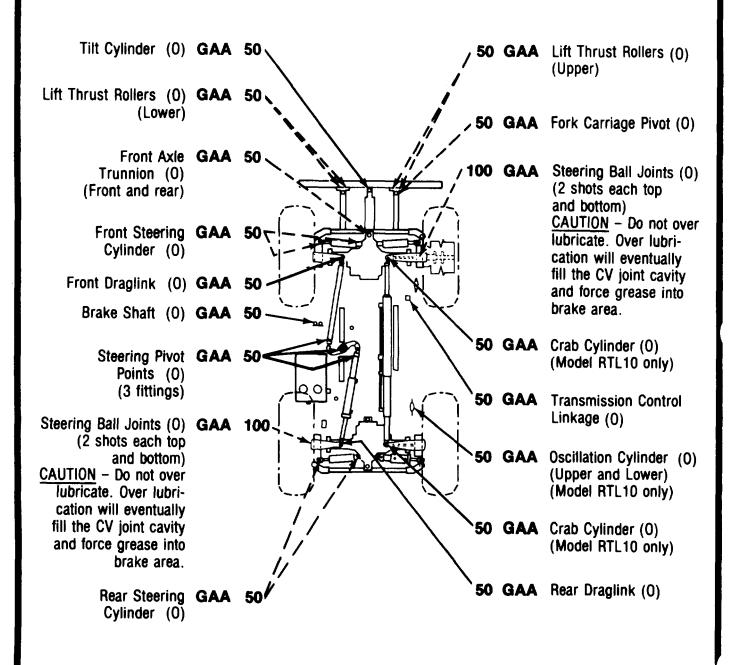
Reporting errors and recommending improvements. You can help improve this manual. If you find any mistakes, or if you know of a way to improve the procedures, please let us know. Mail your letter or DA Form 2028 (Recommended Changes to Publications and Blank Forms) direct to: Commander, US Army Tank-Automotive Command, ATTN: DRSTA-MB, Warren, MI 48090. A reply will be furnished to you.

■ The time specified is the time required to perform all services at the particular interval (on-condition or hard times).

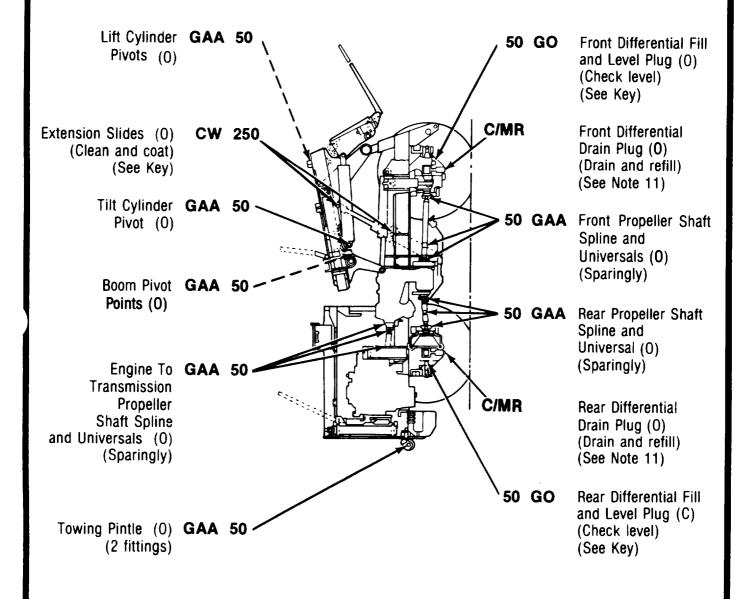
● TOTAL MAN-HOURS	● TOTAL MAN-HOURS		
INTERVAL MAN-HOURS 10 0.2 50 3.0 100 2.0 250 2.0	INTERVAL MAN-HOURS 500 3.0 1000 3.5 (MODEL RTL10-1) 1000 4.2 (MODEL RTL10)		

LO 10-3930-243-12 CARD 1 OF 4

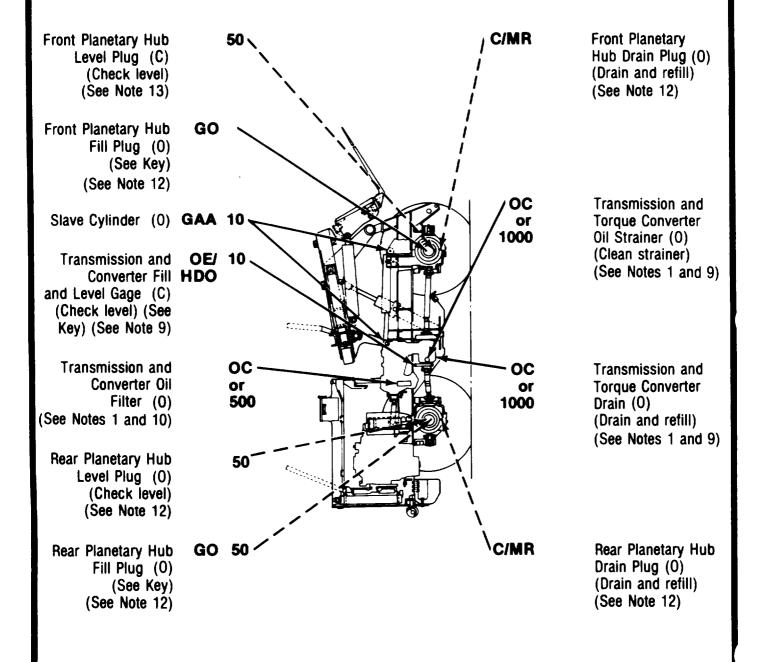
INTERVAL • LUBRICANT



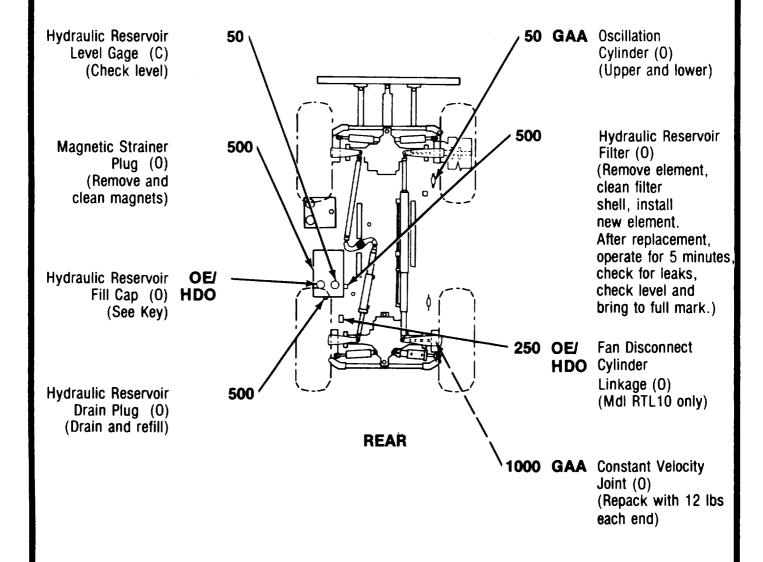
INTERVAL • LUBRICANT



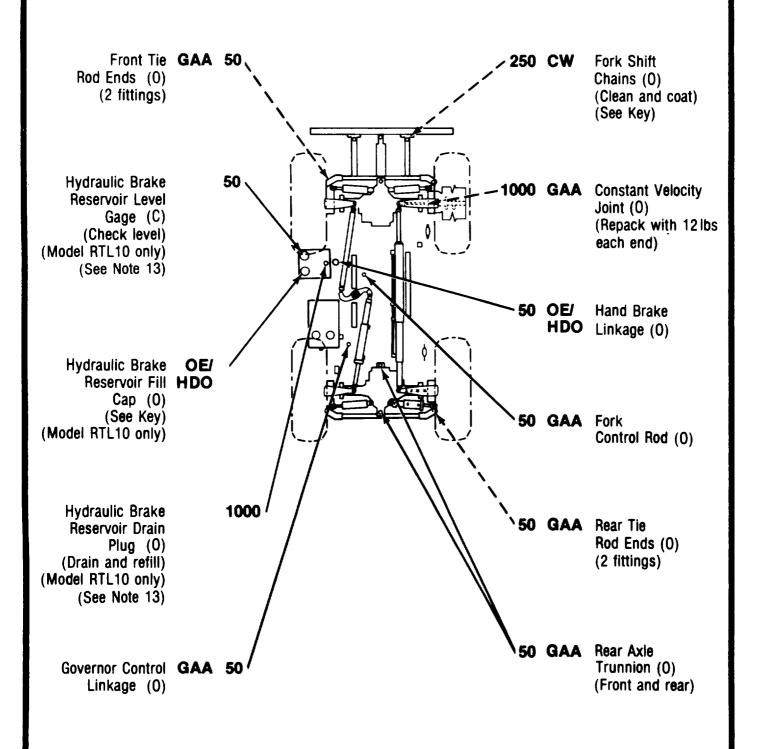
INTERVAL - LUBRICANT



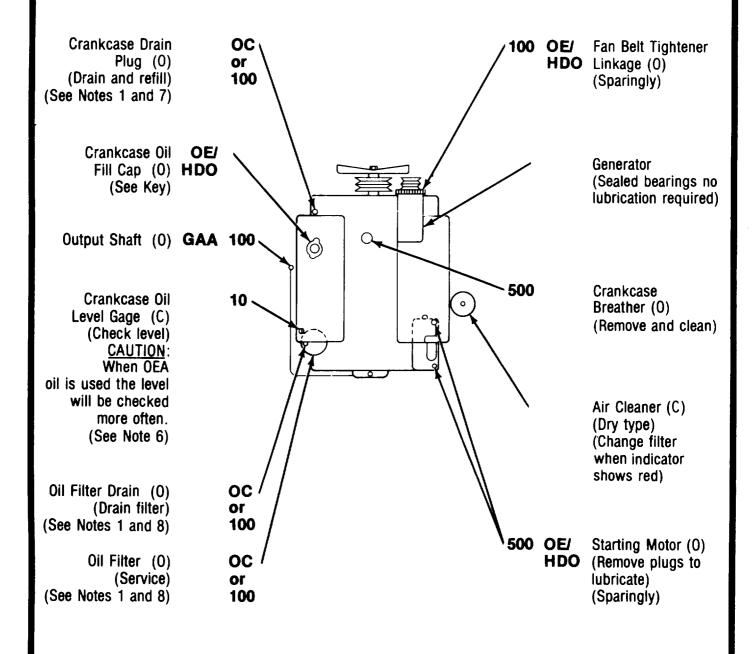
INTERVAL • LUBRICANT



INTERVAL • LUBRICANT



INTERVAL • LUBRICANT



± KEY −									
			EXPECTED TEMPERATURES						
L	UBRICANTS	CAPACITY		+ 40° to -15°F (+ 4° to -26°C)			INTERVALS		
OE/ HDO	- Lubricating Oil, Internal Combustion Engine, Tac- tical Service		OE/HDO 30	OE/HDO 10			C/MR - Condition Monitor		
OEA	 Lubricating Oil, Internal Combustion, Arctic 				OEA (See Note 2)		OC - On Condition (AOAP)		
	Oil CanPoints(See Note 3)EngineCrankcasew/filter	5 gals. (19 L)				r to FM 9-207	Intervals		
	- Oil Can Points (See Note 4) - Hydraulic Brake Reservoir RTL10	30 qts. (28 L)				coperation refer	given are in hours of normal operation.		
	Torque Converter TransmissionHydraulic Reservoir	6 gals. (23 L) 38 gals. (144 L)				For Arctic			
	- Oil Can Points (See Note 5)		OE/HDO 30						
GO	 Lubricating Oil, Gear, Multipurpose 		GO 85W/90	GO 80W/90	GO 75W				
	 Wheel Planetary, Front and Rear Differential, Front and Rear 	4 qts. ea. (3.8 L) 10 qts. ea (9.5 L)							

^{*}See Note 13 for lubricant specification number.

		÷ KE'	Y —		
	CAPACITY	EXPECTED TEMPERATURES			
LUBRICANTS		Above + 15°F (Above -9°C)	+40°to -15°F (+4°to -26°C)	+ 40°to -65°F (+ 4°to -54°C	INTERVALS
CW - Lubricating Oil: Chain, Wire, Rope, Exposed Gear		CW-II-B	CW-II A	CW-II A	
GAA - Grease, Automotive		ALL TEMPERATURES			

*See Note 13 for lubricant specification number.

and Artillery

NOTES:

1. ARMY OIL ANALYSIS PROGRAM (AOAP). For Active Army units, obtain samples from engine and automatic transmission every 50 hours of operation or 60 days (whichever comes first). Reserve and National Guard activities will use 50 hours or 120 days as the prescribed sample intervals. Reserve and National Guard equipment in frequent use during active training period will adhere to the schedule for Active Army units. As a minimum, one sample from each unit's two week active training period will be submitted for each item of equipment. Send these samples to the nearest AOAP laboratory. Refer to TB 43-0210 for sampling instructions. When or if AOAP laboratory support is unavailable, hard time intervals will app-

NOTE

Do not hold oil samples. Submit oil samples as soon as they have been taken.

Seasonal oil changes will be made due to expected temperatures. (See Key.)

2. FOR OPERATION OF EQUIPMENT IN PROTRACTED COLD TEMPERATURES BELOW -15°F (-26°C). Remove lubricants prescribed in Key for

temperatures above -15°F (-26°C). Relubricate with lubricants specified in Key for temperatures below -15°F (-26°C). If OEA lubricant is required to meet the temperature ranges prescribed in the Key, OEA lubricant is to be used in place of OE/HDO-10 lubricant for all temperature ranges where OE/HDO-10 is specified in the Key.

- 3. OIL CAN POINTS. Each 50 hours lubricate throttle and governor linkage, pins and clevises, door hinges and all exposed adjusting threads with OE/HDO.
- 4. OIL CAN POINTS. Each 50 hours lubricate accelerator bellcrank, brake and hydraulic valve linkages with OE/HDO 10.
- 5. OIL CAN POINTS. Each 50 hours lubricate yoke pins, ball and socket joints, pivot pins, door fasteners and control linkages with OE/HDO 30.
- 6. ENGINE OIL LEVEL HOT OR COLD CHECK. Cold engine, oil level should be at high mark on dipstick. Hot engine, oil level must be between high and low marks on dipstick (allow to set 5 minutes before checking).
- 7. ENGINE. Oil is to be changed each time an engine oil change is directed by AOAP laboratory. When AOAP laboratory

TA 220454

LO 10-3930-243-12 CARD 9 OF 10

NOTES - CONTINUED:

support is not available, change oil each 100 hours. Drain when oil is warm.

- 8. ENGINE OIL FILTER. Filter is to be replaced each time an engine oil change is directed by AOAP laboratory. Remove filter element, clean housing and install new filter element. After installing new filter element, fill crankcase, operate engine 5 minutes, check housing for leaks, check crankcase oil level and bring to full mark. When AOAP laboratory support is not available, install new filter element each 100 hours.
- 9. TRANSMISSION AND TRANSMIS-SION OIL FILTER. Check level each 10 hours with engine running at 1000 RPM, oil at operating temperature, and transmission in neutral. Maintain oil level to "FULL" mark. Oil and oil filter are to be changed each time a transmission oil change is directed by AOAP laboratory. Remove transmission magnetic strainers, clean and replace using new gaskets. Remove filter elements, clean filter housing, install new filter elements and seals. After replacement, fill transmission to low mark. With engine running, oil at operating temperature, and transmission In neutral (to fill lines and converter) add oil to bring to "FULL" mark. Operate for 5 minutes and check for leaks. When AOAP support is not available, change transmission oil each 1000 hours, and transmission oil filter each 500 hours.
- 10. FRONT AND REAR DIFFERENTIAL. Check level each 50 hours. Remove plug and add oil until it flows from level plug opening. Change lubricant only when required by maintenance repair action, contamination by water or other foreign material. After refill, operate for 5 minutes, check for leaks and bring to full mark.
- 11. FRONT AND REAR PLANETARY HUBS. Each 50 hours, rotate wheels until drain plug is at 6 o'clock position, remove level plug and check level. Change gear lubricant only when required

by maintenance repair action, contamination by water or other foreign material. In order to drain oil, rotate wheels until drain plug is at 6 o'clock position and remove both drain and fill plugs. Install drain plug and fill with GO until oil is at level plug. install fill and level plugs and operate for 5 minutes, check for leaks and bring oil to full mark.

- 12. HYDRAULIC BRAKE RESERVOIR (Model RTL10 only). Each 50 hours check level and bring to full mark. Each 1000 hours drain reservoir, clean fill cap and screen. Fill reservoir with OE/HDO, operate equipment for 5 minutes, check for leaks, check level and bring to full mark.
- 13. LUBRICANTS. The following is a list of lubricants with military symbols and applicable specification numbers.

OE/HDO MIL-L-2104
GO MIL-L-2105
GAA MIL-G-10924
OEA MIL-L-46167
CW VV-L-751
(SD), Type II P-D-680

Copy of this Lubrication Order will remain with the equipment at all times, instructions contained herein are mandatory.

By order of the Secretary of the Army:

JOHN A. WICKHAM, JR. General, United States Army Chief of Staff

OFFICIAL:

ROBERT M. JOYCE
Major General, United States Army
The Adjutant General

DISTRIBUTION:

To be distributed in accordance with DA Form 12-25A, Operator and Organizational maintenance requirements for Fork Lift Trucks.

*U.S. GOVERNMENT PRINTING OFFICE: 1984-420-903/221

TA 220455

LO 10-3930-243-12 CARD 10 OF 10

This fine document...

Was brought to you by me:



<u>Liberated Manuals -- free army and government manuals</u>

Why do I do it? I am tired of sleazy CD-ROM sellers, who take publicly available information, slap "watermarks" and other junk on it, and sell it. Those masters of search engine manipulation make sure that their sites that sell free information, come up first in search engines. They did not create it... They did not even scan it... Why should they get your money? Why are not letting you give those free manuals to your friends?

I am setting this document FREE. This document was made by the US Government and is NOT protected by Copyright. Feel free to share, republish, sell and so on.

I am not asking you for donations, fees or handouts. If you can, please provide a link to liberatedmanuals.com, so that free manuals come up first in search engines:

Free Military and Government Manuals

- SincerelyIgor Chudovhttp://igor.chudov.com/
- Chicago Machinery Movers